

TENNIS VICTORIA ANNUAL REPORT

2019-20

TENNIS VICTORIA STRATEGIC SUMMARY



HOT SHOTS

BOOK A COURT

OUR PURPOSE - MORE PEOPLE PLAYING TENNIS, MORE OFTEN, FOR LIFE

STRATEGIC PILLARS

OPPORTUNITIES TO PLAY



Programs and pathways for all

PLACES TO PLAY



Facilities and their management

SUPPORT



Enhancing grassroots tennis

PARTNERSHIPS



Sharing the court for success

LEADERSHIP

VALUES

GREATER GOOD OF THE GAME

CONTENTS

PRESIDENT'S REPORT	4
TENNIS VICTORIA CEO'S REPORT	6
TREASURER'S REPORT	7
TENNIS AUSTRALIA CEO'S REPORT	8
OPPORTUNITIES TO PLAY	10
COMPETITION RESULTS	12
AUSTRALIAN AND STATE REPRESENTATION	26
PLACES TO PLAY	29
SUPPORT	30
AWARDS	34
PARTNERSHIPS	36
AFFILIATES	37
SUPPORTERS	48
TENNIS VICTORIA STAFF	49
BOARD AND COMMITTEES	51
FINANCIAL REPORT	53

PRESIDENT'S REPORT



When sitting down to write this President's Report, I'm finding myself reflecting on the 2019/20 financial year as one of many challenges and triumphs. This will be my final report

to you all as President; as I will be stepping down to commence a new role heading up a sport research centre and spending more time with my family. Like so many of you, 2020 has provided me with time to reflect on what is important and what is necessary. With a husband who works on the front line in Intensive Care, and a young son navigating remote schooling, it is time for me to support my family through this challenging time. I would like to thank you all for making me so welcome as President: it was anything if not uneventful, with three CEOs, a season of bushfires, floods, roll-out of new programs and a pandemic to juggle over the past two years, but I hope that I did you all proud and I sincerely thank you all for your support in the role. It was an honour and a privilege to be Tennis Victoria's first female President, and I look forward to continued engagement with the sport as a regular director and a club member into 2021.

Looking back to 2019, Victorian tennis came through the Winter months to head towards a Summer full of exciting new initiatives, especially the launch of Open Court Sessions with the aim to bring players who have stopped playing as teenagers or young adults back to the tennis courts across the state.

We congratulated many award winners at our Champions Dinner in October, most notably Kyvalley Tennis Club as Most Outstanding Club, and Norm Cahill recognised as a very worthy Victorian Spirit of Tennis recipient.



With the warmer weather upon us and the Summer of Tennis on its way, January saw many Victorians put to the test once again with the impending impact of the bushfires raging across the state. Many areas across regional Victoria were under threat which impacted the livelihoods, facilities and communities of many of our tennis community. We are so proud of how tennis rallied around to support and for some, rebuild.

However, it wasn't long before a new challenge lay ahead with the unprecedented impact of COVID-19 hitting Australia. The change to our lives in March as the nation was shut down seems so very long ago now. As I write this, our state is currently in Stage 4 lockdown meaning we have no tennis activity in Metropolitan Melbourne and limited play in regional Victoria in Stage 2. This has been an extremely difficult time for all of our community. Not playing, coaching, officiating or volunteering in tennis is not what we signed up for, and a world without it has been sad and frustrating for all of us. Our role is to provide playing opportunities, to promote and support this great game at the grass roots, and seeing courts closed across the state is not in our DNA. However, protecting the health and safety of our community is the most important role we have, and we must adhere to and enforce Government guidelines and restrictions. Tennis will return one day. hopefully soon, and when it does, we will see the smiling faces and enjoyment for years to come.

COVID-19 has given us many challenges and it will continue to do so. It is important that we protect the future of our sport. There are many opportunities for people to participate in tennis, in a variety of ways, and we want to make sure that we are set up to ensure that tennis clubs and tennis in Victoria can continue to thrive well into the future.

Our finances for 2019/20 are reflected later in this report. In a year of great change, we have managed to record a surplus. This is due to the hard work by the team to ensure that in the final months of this financial year, we

have best set ourselves up for what is going to be a difficult year ahead and one with many challenges as we aim to rebuild after the impact of COVID-19. We would like to particularly acknowledge the support provided by the Victorian Government and the Melbourne Olympic Park Trust in this regard, through providing a variety of grants and support initiatives to ourselves and our clubs to keep our collective heads above water. We would not have had this financial result without substantial support from the State Government during this time of crisis.

2020 saw us reach the end of the previous strategic plan and the emergence of the new strategic plan. We had hoped to bring this strategic plan to our tennis community much earlier this year for your feedback and input, to help us set our direction for the next 5 years for tennis in Victoria. We will, however, be embarking on this process in the next few months. and we look forward to engaging with you to imagine our recovery to a post-COVID normal. This plan will also ensure our financial sustainability as both tennis, and the broader sport sector, regroup and rebuild.

As always, an enormous thank you to my fellow Directors at Tennis Victoria and particularly to my Vice President Anna Speedie and Treasurer Phil Crouch. We have spent more (virtual) hours together this year than ever before, and I appreciate all of the time, dedication and genuine engagement with navigating our sport through this incredibly difficult time.

Thank you to our independent committees (listed on page 52) Chaired by Ian Jenkins (Audit and Risk Committee) and Bronwyn Parry (Nominations Committee). Thank you to all members of all Committees and Advisory Groups for your commitment to the sport. This is a team effort and we cannot do it without you.

To the many partners of Tennis Victoria who continue to support our organisation, we owe them our ongoing gratitude for their financial and in-kind support of tennis in Victoria, with particular thanks to our national counterparts at Tennis Australia, the Victorian State Government and VicHealth.

Thank you to the Tennis Victoria team of staff lead by Chief Executive Ruth Holdaway. You have all worked over and above in terribly difficult times, and you have done so with grace and a dedication to your roles, your sport and your community. For many of you, this has required periods of unpaid leave or stand down, and I understand the impact this has had on so many of you. Thank you for holding in there, there is light at the end of the tunnel now. On behalf of the Victorian tennis community, we thank you.

Finally, and most importantly, to every single volunteer, administrator, coach and player - thank you all so much for your commitment and dedication to tennis in Victoria. You all truly are the lifeblood of the sport and without your continued effort, passion and

commitment, the results shared throughout this report wouldn't be what they are without you all. Wishing you all the very best for a quite different summer of tennis, and I look forward to watching us all come together and rebuild our sport into 2021.

Professor Emma SherryPresident



CHIEF EXECUTIVE OFFICER'S REPORT



In many ways 2019-20 was a year of firsts: 'Get Your Racquet On', the first national participation advertising campaign to attract adults to play tennis; the first vear of Open Court Sessions, our new social

play offer to bring people who used to play, back to the game in a fun, friendly way - and which saw Victoria achieve over 40% of participation across the country; and my first year as CEO. All exciting developments.

The year started for me with a sevenmonth tour of the State, visiting clubs. associations and councils. I was thrilled with the welcome I received at every club I visited. People opened up, told me what worked well and helped me understand the improvements that need to be made. I was especially pleased to hear such positive feedback about the team at Tennis Victoria - this tour was a real highlight, an education and a great way for me to meet hundreds of volunteers and coaches who lead tennis and drive so many of our successes. Thank you to everyone who hosted me, helped me settle in as CEO and helped me understand the needs of our affiliates.

As a result of this tour. Tennis Victoria has started work on a new strategy to transform our offer to our affiliates and modernise delivery of our great game. We look forward to consulting on this next year and publishing a new strategy. This Annual Report completes the work achieved on the strategy to 2020.



TREASURER'S REPORT



It is with great pleasure that I present the 2020 Financial Year Treasurer's report.

FY20 was a unique year due to the significant impact of COVID-19

during the final quarter of the year. At that time the Board took several steps to reduce risk, protect our financial position and balance sheet, and maintain financial liquidity and flexibility. Measures included reducing operating expenses, accessing various sources of government support and obtaining relief from our lease obligations for our offices.

The steps taken by the Board to protect Tennis Victoria's financial position led to the surplus position of \$581,503 (FY19: \$196,723). In turn, Total Members' Funds have increased to \$3.082.598 (FY19: \$2.501.095).

As part of the Board's planning for the future, it has approved a deficit budget for 2020-21, with the intention that the 2019-20 surplus is effectively utilised in 2020-21. This will allow Tennis Victoria to maintain its operational capacity and service delivery, without a material impact to the balance sheet from the levels at the commencement of 2019-20.

During the year funding from Tennis Australia increased to \$4,565,760 (FY19: \$4,309,779) and represents 68% of our revenue. The increase in funding enabled us to increase staffing capacity and leadership to provide more support for our stakeholders. The impact of salary and on-cost expenses is reflected in the increase in our largest expense item, Employee Benefits, to \$4,441,098 (FY19: \$3,869,172).

Tennis Australia's funding is provided in quarterly instalments and the amount provided in the fourth quarter of 2019-20 was reduced due to the impact of COVID-19. Tennis Australia has indicated a reduced level of funding for 2020-21, which has been incorporated into our budget.

Despite investment market volatility and declines due to COVID-19, our investment valuation at year end remained healthy at \$2,301,729 (FY19: \$2.427.767) due to our conservative asset allocation. Cash reserves remain healthy at \$1,683,857 (FY19: \$995,276), which is sufficient for the day-to-day operation of the business, particularly noting the deficit budget for 2020-21.

Phil Crouch Treasurer



TENNIS AUSTRALIA CEO'S REPORT



Rallying Together

When we talked about 2020 being a transformational vear no one could have possibly envisaged the magnitude of change we are enduring. The positive transformation

we were planning involved a fresh, new look summer and a widespread and inspired effort to entice new generations to our sport and keep them with us.

Incredibly, despite the enormous challenges of some of the worst bushfires in our nation's history, we still managed to achieve a large part of what we set out to do. And then along came an unprecedented global pandemic.

These enormous challenges have tested our sport, our teams and our communities. We have come together like never before. Along the way they have also amplified the public appreciation for the game we all love. It remains a passion, a delight and a part of our everyday lives in good times and bad.

Aces for bushfire relief

The community outpouring for those affected by the bushfires was a reminder of all that is good about Australia. This support inspired The Aces for Bushfire Relief campaign which was tremendously backed by the global tennis community, many of whom have called Australia home each January for years. We not only raised \$6.1m for those in need, but raised

worldwide awareness of the plight of those who suffered from this natural disaster.

A personal highlight for me was the AO Rally for Relief, which brought together our staff, players, officials, partners and fans for a show beamed into lounge rooms across the globe. It demonstrated the enormous power of good that our sport can do, while creating long lasting memories, like that of volunteer firefighter Deb Borg teaming up with her hero Rafa in front of a packed Rod Laver Arena and a global audience of millions.

All that good work continues as our charitable arm, the Australian Tennis Foundation, works with some of the towns hardest hit by the bushfires to help in the rebuild of not just tennis facilities, but the spirit of those communities.

Our Aussie number one

How could we summarise the year without headlining the amazing performances of Ash Barty who rose to the top of the world rankings with such aplomb and grace that she captured the hearts of fans all over the world. Ash became the first Australian woman to finish the year-end as number one on the WTA Tour.

Along the way, Ash deservedly scooped up many major accolades and awards off the court, including the 2019 Newcombe Medal, WTA Player of the Year, the Don. Person and Sportswomen of the Year at the Dreamtime Awards and three AIS awards.

On the court, she led our Aussie Fed Cup team to its first final in 26 years in front of a packed RAC Arena in Perth.

Unfortunately, the French team was too strong and we lost 3:2 in the last Fed Cup competition to be held in its current format. She is our nation's most prominent athlete who carries herself in a manner that can only inspire future generations to pick up a racquet.

A new-look summer

The summer brought a new era in tennis with the launch of the ATP Cup in Perth, Brisbane and Sydney. The Aussie men led by Nick Kyrgios and Alex de Minaur defeated Greece, Canada and Germany to top the table in the group stages held at a packed Pat Rafter Arena in Brisbane. They moved into the Final Eight in Sydney where they beat Great Britain in the quarterfinals, before losing to Spain in the semis.

The event generated 93 million hours of viewing worldwide which was an 85 percent increase on previous week one tournaments. As we look to grow the Australian summer of tennis and provide more opportunities for the world's best players to compete in more capital cities, we hope to improve on these numbers.

Ash Barty quickly recovered from her loss in the doubles final of the Brisbane International to claim the inaugural Adelaide International title. Her summer success didn't end there, when Ash became the first Aussie woman to reach the Australian Open semifinals since Wendy Turnbull in 1984.

Nick Kyrgios's run at the Australian Open was also inspiring. He recovered from a gruelling five set match against Russia's Karen Khachanov to take on Rafa Nadal in the fourth round on Rod Laver Arena.

Dylan Alcott continued his success in Melbourne by winning his sixth-straight Australian Open quads title. He also again teamed up with fellow Victorian Heath Davidson to win the doubles.

A new mission for player development

Another major initiative this last year has been the implementation of our new player development strategy, which we released after more than 18 months of consultation, 150 interviews, workshops and surveys with players, coaches, parents, staff and global experts.

This new strategy has been implemented from a position of strength and the mission is to simply enable every player, coach and support team to be the best they can be.

There are many different pathways and goals for different individuals. We want to enable everyone to find his or her own way, while providing the right level of support in the areas of need, at the appropriate time. We aim to do this by providing more opportunities to more players, adopting a team-based approach, better integrating with the private coaching sector and ensuring our programs are inclusive and have broad goals.

COVID-19

Little did we know the bushfire disaster was only the beginning of our challenges for 2020. As the summer drew to a close. the pandemic enveloped our shores and seeped into our communities. We knew our response had to be both measured and swift. From the start, our decisions have been in accordance with some key guiding principles:

- We operate and maintain a safe working environment for our staff and the broader tennis community (players. coaches, officials and clubs)
- We remain financially sound for the long-term health and viability of the game in Australia
- · Our behaviours align with our values of:
- Imagination
- Collaboration
- Humility
- Excellence.

There have been some tough decisions made this year and there will be more. The second wave in Victoria has tested the entire nation. But we know that we have a unique sport which complies with physical distancing and hygiene protocols, with

limited impact on how it's played. Ours is a sport that can help the community cope with all that comes with this pandemic and also help many recover from it - be it for their physical or mental health. We remain committed to getting through this and hosting another great summer of events - along with helping the morale of this sport-loving nation.

Thank vou

It gives me great pride to be associated with a sporting community that has shown so much resilience and class in the face of adversity. There has been so much time off the court for our coaches, players and participants and it has been a struggle for many. Regardless of the challenges that remain, we will continue to find a way forward by working collaboratively and with great care for one another.

Stay safe and take care.

Craig Tiley

Tennis Australia CEO



OPPORTUNITIES TO PLAY

Open Court Sessions

The final element of our five-year plan to provide more opportunities for people to play tennis saw us developing a new tennis experience to attract the 5 million 25-45year old players who had 'lapsed' from the game and not picked up a racquet for a while. Our goal: To create a playing experience that would excite and re-engage them with the game they used to love.

And so. Open Court Sessions was created, with a focus on fun and social play. Launching during the Australian Open, our target group of lapsed players were encouraged to 'Get Your Racquet On' and have a hit at an Open Court Session.



The planning began in August 2019 and after a launch event at our Community Tennis Forum in October, 282 clubs partnered with Tennis Victoria to deliver Open Court Sessions throughout February and March 2020. Each club recruited at least 2 hosts to run Open Court Sessions at their club. We ran 37 host training sessions to prepare 641 hosts to roll out this program. We provided a free digital platform to all of these clubs and linked them to a new website.

play.tennis.com.au to ensure our marketing reached the widest number of our target audience as possible. Victoria was pleased to have the highest Open Court Sessions participation numbers in the country, with 43% of the nation's session registrations coming from our state.

Thank you to all of our amazing clubs and hosts - we look forward to rebooting Open Court Sessions next summer and bringing even more people back to tennis.

"Participating in Open Court **Sessions was a great way** to get active, have fun and socialise with others in the community. The club was so welcoming and made each session something to look forward to. Ending each session in the club room with snacks and a chat was always a treat." - Emma Ward, Devon **Meadows TC Open Court Sessions participant.**

ANZ Tennis Hot Shots

Through coaching, community play, Match Play, School programs and ANZ Tennis Hot Shots Racquet Roadshows, our ANZ

Tennis Hot Shots program continued to offer a variety of opportunities for children to become involved in tennis.

Tennis Victoria partnered with 1083 primary schools and 90 secondary schools to deliver tennis in schools through Sport Australia's Sporting Schools initiative.

We continued to offer Victorian coaches on court initiatives for ANZ Tennis Hot Shots at the Australian Open and the Kooyong Classic, proving a wonderful opportunity for coaches and their students to experience these world class events.





Tennis 4 Teens

In its second year, the Tennis 4 Teens program was delivered by 66 clubs. This means we have now had 752 teens take part in the program to date. This year Tennis Victoria launched a dedicated Tennis 4 Teens website and Instagram page to support clubs, participants and facilitators by providing a one-

stop-shop for all their program needs. The success of this program in Victoria has not gone unnoticed and backed by Federal Government funding, Tennis 4 Teens is now being piloted in other states as part of Tennis Australia's 'Females in Tennis' initiative. Huge thanks to VicHealth for their ongoing support of this initiative.

Tennis 4 Teens is striking a chord with participants with a retention rate of 61% once players have signed up for the program. Engagement with players has been pleasing to see with many participants helping to drive the content of their Tennis 4 Teens sessions with excellent collective engagement with the programs Instagram page.

Tennis Victoria continued to work with coaches and clubs to promote further opportunities to play including Cardio Tennis. Book a Court casual court hire. events and Country Week.



COMPETITIONS RESULTS

2019 TENNIS VICTORIA PENNANT RESULTS

Tennis Victoria Pennant hosted the 136th season in 2019 with 397 teams competing from 137 clubs

GRADE	WINNER			RUNNERS UP	
MEN'S					
Grade 1	Glenburn TC	5-11-80	d	Centre Court Indoor	1-5-73
Grade 2	Kooyong LTC No.1	5-11-97	d	Eaglemont TC	3-9-98
Grade 3	Beaumaris Community TC	4-10-78	d	Grace Park Hawthorn Club	1-3-53
Grade 4	Grace Park Hawthorn Club No.1	4-9-63	d	Eaglemont TC	1-3-42
Grade 5	East Coburg TC	4-9-77	d	Chadstone TC	3-8-75
Grade 6	Overport Park TC	4-10-86	d	La Trobe University TC	4-9-77
Grade 7	Patterson Lakes TC	5-11-95	d	Maccabi TC No.1	2-7-87
Grade 8	Delahey Recreation TC	5-11-104	d	Kings Park TC	3-10-100
Grade 9	Parkwood TC	5-10-84	d	Kilmore TC	1-5-63
Grade 10	Melbourne University TC	4-9-84	d	Eaglemont TC	4-9-77
WOMEN'S					
Grade 1	Beaumaris LTC	5-10-71	d	Royal South Yarra LTC No.1	0-3-43
Grade 2	Royal South Yarra LTC	4-9-81	d	Kooyong LTC No.2	4-8-67
Grade 3	Donvale TC	5-11-90	d	Grace Park Hawthorn Club	3-8-81
Grade 4	Templestowe Park TC	5-11-85	d	Mt Eliza TC	1-6-68
Grade 5	Burwood TC	4-11-88	d	Templestowe Park TC	3-7-79
MEN'S MAS	STERS 35+ DOUBLES				
Grade 1	Kooyong LTC No.2	2-5-43	d	Kooyong LTC No.1	2-4-36
Grade 2	Albert Park Lawn TC	2-6-39	d	Royal South Yarra LTC	1-4-34
Grade 3	Royal Park TC	3-7-42	d	Kurunjang Park TC	0-0-12
Grade 4	Essendon TC	4-8-50	d	Centenary Park TC	0-0-22
THE REAL PROPERTY AND ADDRESS OF THE PERSON ADDRESS OF THE PERSON AND ADDRESS OF THE PERSON AND ADDRESS OF THE PERSON ADDRESS OF THE PERSON AND ADDRESS OF THE PERSON ADDRESS OF THE PERSON AND ADDRESS OF THE PERSON AND ADDRESS	STORY OF THE PARTY	A -	-	70	1
108 8	9 90 5 ° A	MMA			
PENL # #			Y		
	Service of the servic	700			
915	De 0 6 8 0	And the second		- A B A B A B A	
		400			
				RAMPA DE LA CONTRACTION DE LA	

2019 ASSOCIATIONS JUNIOR LEAGUE RESULTS

The 2019 edition of Associations Junior League (AJL) saw 624 players participating from 93 teams representing 9 metro Melbourne regions

GRADE	WINNER			RUNNERS UP	
MIXED					
10A	NSJTA Team Tate	3-7-54	d	Bayside-Moorabbin Aces	3-5-46
10B	WRTA 10&under Mixed	4-7-59	d	NSJTA Team Barfoot	2-4-41
BOYS'					
12A	Waverley Warriors	3-5-47	d	NSJTA Team Buttifant	3-5-39
12B	NSJTA Team Davoli	4-6-55	d	ERT Team Ebden	2-4-54
12C	Berwick The Tennis Menace	3-6-50	d	Waverley Warriors	3-5-44
14A	ERT Team Kygs	3-6-51	d	Bayside-Moorabbin Deuce	3-5-44
14B	Peninsula Top Shots	4-7-50	d	ERT Team Cash	2-3-40
14C	Waverley Warriors	4-7-54	d	ERT Team Peers	2-4-39
14D	ERT Team Groth	4-7-53	d	Berwick Bears	2-6-58
16A	NEJTA	5-9-61	d	ERT Team Fraser	1-3-47
16B	ERT Team Emerson	6-10-64	d	NSJTA Team Goodland	0-1-34
GIRLS'					
12A	NSJTA Team Stojanovska	5-8-62	d	ERT Team Dellacqua	1-2-31
12B	NSJTA Team Pascoe	4-7-53	d	Bayside-Moorabbin Ice Angels	2-3-29
14A	Waverley Warriors	4-6-52	d	ERT Team Barty	2-4-35
14B	WRTA	3-7-54	d	Bayside-Moorabbin Grand Slammers	2-5-38
16A	Barwon Slice Girls	4-7-58	d	ERT Team Molik	2-3-48







12 | Tennis Victoria Annual Report 2019-20 | 13

2019 TENNIS VICTORIA PREMIER LEAGUE RESULTS

2019 Premier League saw 80 players participate from 11 teams representing 7 clubs

GRADE	WINNER	RUNNERS UP
-------	--------	------------

MENS

MCC Glen Iris Valley TC Men's 3-8-64 Kooyong LTC 2-6-57 Women's Kooyong LTC 3-7-52 1-2-35 d Beaumaris LTC

2019 TENNIS VICTORIA PREMIER LEAGUE AWARDS

Paul Arber Award: Marc Polmans and Amy Stevens Ace Award: Marc Polmans and Belinda Woolcock Community Engagement Award: Royal South Yarra Lawn TC and Kooyong Lawn TC



REGIONAL ACADEMIES OF SPORT

In 2019, there were 5 Academy environments across Country Victoria, supporting 84 junior athletes

5th Inter-Academy Challenge, Fosterville Gold Tennis Centre, Bendigo.

Barwon Sports Academy Runner-up: WestVic Academy of Sport

2019 PLAYER OF THE YEAR AWARDS

2019 TENNIS VICTORIA PENNANT MEN'S PLAYER OF THE YEAR AWARD

Grade	Winner	Club	Pts	Runner-Up	Club	Pts
Grade 1	Daniel Byrnes	Ranelagh	286	Jack Clements	Ranelagh	256
Grade 2	Guy Franklin	Eaglemont	300*	Tim Karpinski	Tennis World	300
Grade 3	Max Trentin	Grace Park Hawthorn	300*	Danny Oltvay	Grace Park Hawthorn	300
Grade 4	Jack Hartnett	Donvale	300	Harry Flack	Donvale	290
Grade 5	Mark Leeson	Yallambie	300*	Jai Vidinopoulos	Yallambie	300
Grade 6	Tom Murphy	Mooroolbark Heights	292	Simon Broecker	Ferny Creek	290
Grade 7	Jordan Jaffe	Maccabi	300	Kane Bailey	Patterson Lakes	289
Grade 8	Cameron Bach	Mordialloc	300*	Edward Kwan	East Camberwell	300
Grade 9	William Trease	Parkwood	300	Liam Gardner	Kilmore	300
Grade 10	Cameron Ensor	Blackburn	300	Timothy Nguyen	Melbourne Uni	275

2019 TENNIS VICTORIA PENNANT WOMEN'S PLAYER OF THE YEAR AWARD

Grade	Winner	Club	Pts	Runner-Up	Club	Pts
Grade 1	Pearl Jansz	Royal South Yarra No.1	300	Carolyn McGann	Centre Court Indoor	290
Grade 2	Rachel McRae	Royal South Yarra	288*	Macey Ren	Melbourne Uni	288
Grade 3	Charlotte McIntosh	Grace Park Hawthorn	300*	Melissa Harvey	Beaumaris No.2	300
Grade 4	Stacey Southern	Tennis World	286	Joanne Evans	Frankston	275
Grade 5	Sabrina Casse	St. Paul's Apostle	280	Archie Sachdeva	St. Paul's Apostle	275

^{*}Greater percentage of sets won

2019 TENNIS VICTORIA PENNANT MEN'S MASTERS 35+ DOUBLES PLAYER OF THE YEAR AWARD

Grade	Winner	Club	Pts	Runner-Up	Club	Pts
Grade 1	Alex Krohn	Kooyong Lawn No.1	80	Craig Haslam	St. Mary's Greensborough	78
Grade 2	Steven Scanlon	Geelong Lawn	85	Nick Hinneberg	Albert Park Lawn	83
Grade 3	Jason Vochala	Royal Park	82*	Terry Love	Kurunjang Park	82
Grade 4	Ray Bout	Essendon	100	Max Paglia	Essendon	93

^{*}Greater percentage of sets won

KEVIN HOWARD AWARD - BEST PERFORMING TENNIS VICTORIA PENNANT MASTERS 35+ DOUBLES TEAM

Essendon - Grade 4

Charlie Luketic, Dallas McGar, Jarrod Shaw, Max Paglia, Michael Downey, Ray Bout

2019 ASSOCIATIONS JUNIOR LEAGUE PLAYER OF THE YEAR AWARDS

Grade	Winner	Club	Pts
Mixed 10A	Xavier Gowland	NSJTA Team Tate	200
Mixed 10B	Cruz Mitcham	WRTA	190
Boys 12A	Steven Klasan	Waverley Warriors	186
Boys 12B	Jason Fabiano	NSJTA Team Davoli	200
Boys 12C	Jonathan Wong	Waverley Warriors	200
Boys 14A	Ethan Meddis	Waverley Warriors	200
Boys 14B	Michael Korobitsin	ERT Team Cash	200
Boys 14C	Sean Chen	ERT Team Peers	167
Boys 14D	Kane Hurst	Berwick Bears	150
Boys 16A	Flynn Caruana	NEJTA 16A	200
Boys 16B	Ali Pakravan	ERT Team Emerson	183
Girls 12A	Charlotte Vanstone-McGrath	NSJTA Team Stojanovska	186
Girls 12B	Dalia Martinez Scidone	NSJTA Team Pascoe	200
Girls 14A	Kate Smith	Waverley Warriors	200
Girls 14B	Maja Hodson	WRTA 14/U girls	200
Girls 16A	Kirrily McConachy	Barwon Slice Girls	186

2019 REGIONAL TEAM EVENT RESULTS

10-43 def 2-19

15/U BRADTKE LUCZAK CUP

27-28 July 2019, McEwen Reserve Shepparton

Central Gippsial
Alan Valenzuela
Sam McGregor
Eliza Dunbar
Chelsea Elliott

Loddon Campaspe
Tom Waterson
Edmund Bush
Isabella Crossman
Ella Davies

Final Placings					
st	Central Gippsland				
2nd	Loddon Campaspe				
3rd	North East				
4th	Central Highlands				
5th	Barwon				

6th	Mornington Peninsula
7th	East Gippsland
8th	Goulburn
9th	South West
10th	Wimmera

11/U FRANK SEDGMAN CUP

27-28 July 2019, Traralgon Tennis Association

North Suburban Junior	4-29 def 2-19
Florian Kostov	
Aerone Wolfgang Tabotak	00
Charlotte Vanstone McGra	ath
Siya Kothanali	

Final Placings	
1st	North Suburban Junior TA
2nd	North Eastern Junior TA
3rd	Moorabbin & District TA
4th	Waverley District TA
5th	Eastern Region
6th	Bayside Regional TA
7th	Berwick & District TA
8th	Peninsula TA
9th	Central Highlands

North Eastern Junior TA Luke Cvejic Danny Yan

Danny Yan Chantelle McCormack Chelsea Velayodapillae

10th	Loddon Campaspe
11th	Barwon
12th	South West
13th	North East Region
14th	Central Gippsland
15th	Goulburn
16th	East Gippsland
17th	Wimmera

13/U JOHN FITZGERALD CUP

26-27 October 2019, Portland Lawn Tennis Club

6-36 def 0-9

3-22 def 3-21

Central Highlands
Charlie Alcock
Jono Alcock
Brayden Joyce
Andy Wills

Barwon Anthony Williams Archie Frost Charlie Meadows Patrick Shirlow

Final Placings	
1st	Central Highlands
2nd	Barwon
3rd	Goulburn
4th	Wimmera

5th	East Gippsland
6th	Central Gippsland
7th	South West
8th	Loddon Campaspe

13/U JUDY DALTON CUP

26-27 October 2019, Moe Tennis Club Event incomplete due to weather 1st Loddon Campaspe

12/U ALICIA MOLIK CUP

7-8 December 2019, Kooyong Lawn Tennis Club

Waverley District
Aedan Nelson
Steven Klasan
Zihan Qin
Sophia Brooks-Gay

North	Suburban	Junior
-------	----------	--------

Evan Vasilidis Florian Kostov (ret)/ Jensen Hancock Bridget Mihulka Charlotte Vanstone McGrath

Final Placings	
1st	Waverley Tennis
2nd	North Suburban
3rd	North Eastern
4th	Eastern Region
5th	Bayside Regional
6th	Moorabbin & District
7th	Berwick & District

8th	North East
9th	Peninsula Tennis
10th	Central Highlands
11th	Western Region
12th	Central Gippsland
13th	South West
14th	Loddon Campaspe





15th	Goulburn
16th	East Gippsland
17th	Barwon
18th	Wimmera
19th	Mornington

PAT CASH CUP

18s

29 Feb - 1 Mar 2020, Yarrawonga Lawn Tennis Club Waverley Tennis 14-92 def 10-82 Bayside Regional

12s	Waverley Tennis Liam Kindler Kalan Lai Sophia Brooks-Gay Alice Irvine	Bayside Regional Kurtis Bartholomeusz Florian Kostov Savannah James Ruby Kirkwood
14s	Luke Cripps Eagan Lai Kayla Yip Eliza Zacharchuk	Chris Alevizos Kosta Mandikos Erin Maguire Amelia Zylberman
16s	Rhys Edwards Shubh Purohit Jennifer McDonald Leona Doan	Julian Blainey Mark Petkoff Charlotte Bartholomeusz Charlotte McIntosh

Final Placings	
1st	Waverley District
2nd	Bayside
3rd	Eastern Region
4th	North Eastern Junior
5th	Berwick
6th	Mornington Peninsula
7th	Peninsula TA
8th	Goulburn
9th	Central Highlands
10th	Loddon Campaspe
11th	North East
12th	Wimmera

Due to the impact of COVID-19 restrictions the following events were regrettably cancelled.

2020 17/U Minter Mcnamee Cup Hume Tennis & Community Centre, 21-22 March

2020 10/U Wayne Arthurs Cup Kooyong Lawn Tennis Club, 4-5 April

Marko Pavicic

Prisha Baliga

Tallie Collins

Benjamin Krnic



2020 INTER-REGIONAL COUNTRY CHAMPIONSHIPS

3-5 January 2020, Mildura Lawn Tennis Club

Grade	Winner	Region	Runner-Up	Region	Score
Men's Open Singles	Jarrod Bingham (4)	Goulburn	Aidan Fitzgerald (3)	Loddon Campaspe	4-6 6-4 10-8
Men's Open Doubles	Aidan Fitzgerald / Corbin Fleming (1)	Loddon Campaspe	Jarrod Bingham / Sam McHarg (2)	Goulburn	6-3
Women's Open Singles	Eliza Long (1)	Goulburn	Eloise Swarbrick (2)	South West	6-4 6-2
Women's Open Doubles	Eliza Long / Brooke Starling (1)	Goulburn	Mikaela Mullen / Nicole Mullen (2)	Loddon Campaspe	6-2
Open Mixed Doubles	Sam McHarg / Eliza Long (2)	Goulburn	Corbin Fleming / Michelle Balic	Loddon Campaspe	6-2
Men's 50+ Singles	Bruce Ferguson (2)	Goulburn	David Starling (1)	Goulburn	6-4 6-4
Men's 50+ Doubles	Bruce Ferguson / David Starling (1)	Goulburn	Peter Hayes / Ian Nitschke	Wimmera	6-1
Women's 50+ Singles	Leanne More (1)	Goulburn	Sharon Clement	Goulburn	6-4 6-3
Women's 50+ Doubles	Sharon Clement / Leanne More (1)	Goulburn	Barb Crough / Deb Lawson (2)	Wimmera	6-0
Mixed 50+ Doubles	David Starling / Sharon Clement (1)	Goulburn	Bruce Ferguson / Cathy O'Brien (2)	Goulburn	6-0
Men's 35 - 49 Singles	Luke Dixon (1)	Goulburn	Brandt Fleming	Loddon Campaspe	7-6 6-2
Men's 35 - 49 Doubles	Matthew Crittenden / Luke Dixon (1)	Goulburn	Dan Gardner / Warren Searle (2)	Northern Mallee	6-2
Women's 35 - 49 Singles	Helene Steward (1)	Goulburn	Julie Wardle	Northern Mallee	6-2 6-0
Women's 35 - 49 Doubles	Jessica Millar / Julie Wardle (2)	Northern Mallee	Danielle Bowles / Bronwyn Osborne (1)	Loddon Campaspe	6-4
Mixed 34-49 Doubles	Luke Dixon / Helene Steward (1)	Goulburn	Brandt Fleming / Bronwyn Osborne	Loddon Campaspe	6-1
Men's 25/U Singles	Nicholas Gattuso (2)	Goulburn	James Curtis - McDonald (1)	Goulburn	7-5 6-4
Men's 25/U Doubles	James Curtis - McDonald / Nicholas Gattuso (1)	Goulburn	Zachary Lethlean / Isaac Watson (2)	Loddon Campaspe	7-6

Women's 25/U Singles	Willow Sainsbury	South West	Isobel Gribben	Goulburn	6-3 6-3
Women's 25/U Doubles	Gabby Dwyer / Isobel Griffen (2)	Goulburn	Lily Fraser / Tayte Fraser (1)	Central Highlands	Round Robin
Mixed Doubles 25/U	Nicholas Gattuso / Gabby Dwyer (3)	Goulburn	James Curtis- McDonald / Hope Curtis- McDonald (2)	Goulburn	6-1
Men's 18/U Singles	Harry Boyd (1)	South West	Patrick Drake (4)	South West	7-6 7-6
Men's 18/U Doubles	Harry Boyd / Patrick Drake (1)	South West	Griffin Andrews / Charlie Cronin	Central Highlands	7-5
Women's 18/U Singles	Danielle Warren (2)	South West	Charlotte Crapper	Barwon	6-1 6-2
Women's 18/U Doubles	Ellife Mifka / Emily Schreck	Goulburn	Dorraine Bagacay / Sarah Whyte	Northern Mallee	Round Robin
Mixed Doubles 18/U	James Nethersole / Ellie Mifka (3)	Goulburn	Robbie Mifka / Emily Schreck	Goulburn	6-3
Boys' 16/U Singles	Joshua Dean Bavich (1)	Loddon Campaspe	Aaron Niglia	Goulburn	6-4 6-0
Boys' 16/U Doubles	Joshua Dean Bavich / Mitchell Dodos (1)	Loddon Campaspe	Oscar Crilly / Aaron Niglia	Goulburn	Round Robin
Girls' 16/U Singles	Daphne Grace Crossman	Loddon Campaspe	Tiahna Leader (1)	Loddon Campaspe	4-6 6-2 10-7
Girls' 16/U Doubles	Daphne Grace Crossman / Tiahna Leader (1)	Loddon Campaspe	Anna Franklin / Elouise Jarman (2)	Mornington Peninsula	Round Robin
Mixed 16/U Doubles	Joshua Dean Bavich / Daphne Grace Crossman (1)	Loddon Campaspe	Curtis Fitzgerald / Jordyn Aitken (2)	Barwon	6-2
Boys' 14/U Singles	Jarrod Dungey (2)	Mornington Peninsula	Jeremy O'Brien (1)	Goulburn	6-3 6-7 10-4
Boys' 14/U Doubles	Benjamin Cummins / Jarrod Dungey (1)	Mornington Peninsula	Toby Galbraith / Casper McCarthy	Northern Mallee	Round Robin
Girls' 14/U Singles	Isabella Crossman (2)	Loddon Campaspe	Milla Fraser (1)	Central Highlands	6-0 6-0
Girls' 14/U Doubles	Isabella Crossman / Natasha Dodos (2)	Loddon Campaspe	Milla Fraser / Jenna Gleeson (1)	Central Highlands	6-2

20 | Tennis Victoria Annual Report 2019-20 | 21

Mixed Doubles 14/U	Zach Ranson / Isabella Crossman (1)	Loddon Campaspe	Logan Casey / Tahlia Thompson	Wimmera	6-0
Boys' 12/U Singles	Thomas Ranson (1)	Goulburn	Alex Ryan	Goulburn	6-4 6-3
Boys' 12/U Doubles	Aston Monteleone / Thomas Ranson	Goulburn	Nathan Broad / Lewis Murray	Loddon Campaspe	Round Robin
Girls' 12/U Singles	Ella Thompson	Wimmera	Jinaya Nurse	Goulburn	6-0 6-4
Girls' 12/U Doubles	Tara McIntye / Ella Thompson	Wimmera	Bianca Memaria / Cheyenne Riordan	Northern Mallee	Round Robin
Mixed Doubles 12/U	Aston Monteleone / Jinaya Nurse	Goulburn	Alex Ryan / Rhiann Eddy	Goulburn	6-2

REGION BY REGION FINAL STANDINGS

Final Placings				
1st	Goulburn			
2nd	Loddon Campaspe			
3rd	Northern Mallee			
4th	South West			
5th	Wimmera			
6th	Mornington Peninsula			
7th	Barwon			
8th	Central Highlands			

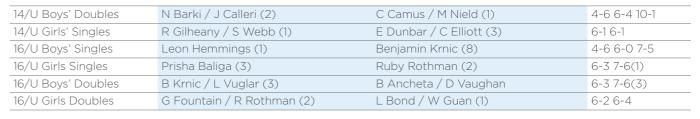
Cooke Shield for most improved region: Goulburn

2019/20 STATE CHAMPIONSHIPS

2019 VICTORIAN JUNIOR STATE CLAYCOURT CHAMPIONSHIPS

21-25 September, Dendy Park Tennis Club

Section	Winner	Runner-Up	Score
12/U Boys' Singles	Maita Munyimani (1)	Aedan Nelson (4)	6-4 4-6 6-4
12/U Girls' Singles	Koharu Nishikawa (3)	Amelia Zylberman (2)	7-5 6-2
12/U Boys' Doubles	S Klasan / M Korobitsin (2)	O Elmslie / Y Ibraimi (7)	6-4 6-1
12/U Girls' Doubles	I Crossman / A Zylberman (1)	A Beck / A Dwyer (4)	6-2 6-2
14/U Boys' Singles	Jack Calleri (4)	Charlie Camus (1)	6-4 6-4
14/U Girls' Singles	Eliza Dunbar (1)	Erin Maguire (3)	6-2 6-2



2019 VICTORIAN PWII STATE CHAMPIONSHIPS

14-15 September 2019, Tennis World Albert Reserve

Section	Winner	Runner-Up	Score
Men II-1 Singles	Archie Graham (1)	Joshua Holloway (6)	6-0 6-4
Men II-2 Singles	Timothy Gould (1)	Timothy Walsh	6-2
Men II-3 Singles	Oska Taylor (1)	Mitchell Meares	6-0 6-1
Women II-1 Singles	Kelly Wren (2)	Carla Lenarduzzi (1)	6-2 7-5
Men Doubles			Washout
Women Doubles			Washout

2019 VICTORIAN HARDCOURT CHAMPIONSHIPS (AMT PLATINUM)

25-29 November 2019, Caroline Springs Tennis Centre

Section	Winner	Runner-Up	Score
Men's Singles	Harry Bourchier (1)	Brandon Daly - Walkin (2)	6-2 7-5
Women's Singles	Zuzana Zlochova (2)	Sara Tomic	7-5 6-2
Men's Doubles	H Bourchier / B Daly - Walkin (1)	J Ibrahim / L Vuradin (3)	6-4 6-4
Women's Doubles	E Long / G Lorbergs (4)	R Gilheany / S Webb	6-4 6-4

Due to the impact of COVID-19 restrictions the f ollowing events were regrettably cancelled.

2020 Victorian Blind & Low Vision State Championships, 27-29 March 2020 Victorian Junior State Claycourt Championships, 28 March - 1 April 2020 Victorian Claycourt Championship (AMT Platinum), 5-9 April 2020 June Junior Development Series State Championships



TENNIS VICTORIA COMPETITION AND TOURNAMENT PLAYERS

The below table gives a year on year view of competition and tournament participation numbers.

Event	2019	2018	2017
Junior Development Series Players	2070	1941	1722
Junior Tournament Players	6757	5658	4789
Australian Money Tournament Players	2780	2949	2902
Pennant Players (unique players combined all leagues)	3535	3623	3778
Associations Junior League (unique players)	624	571	534
Victorian Wheelchair and Victorian PWII Open Players	41	196	125
Regional Teams Events incl inter-regionals	782	733	750
Tennis Victoria Premier League (unique players)	80	97	82
Tennis Victoria Country Week	1256	1237	
Totals	16669	15768	14682

* Not all unique players, multiple competitive participants will exist

TOURNAMENTS AND COMPETITIONS TEAMS AND EVENTS

The below table gives a year on year view of competition and tournament playing opportunities.

Event	2019	2018	2017
Junior Development Series	72 tournaments conducted by 10 event partners	89 tournaments conducted by 17 event partners	105 tournaments conducted by 17 event partners
Junior Tournaments	53 tournaments conducted by 26 event partners	63 tournaments conducted by 32 event partners	62 tournaments conducted by 34 event partners
Australian Money Tournaments	42 tournaments conducted by 20 event partners	41 tournaments conducted by 18 event partners	50 tournaments conducted by 18 event partners
Tennis Victoria Pennant	137 clubs, 397 teams	130 clubs, 415 teams	138 clubs, 437 teams
Association Junior League	9 metro associations, 93 teams	9 metro associations, 91 teams	9 metro associations, 88 teams
Regional Teams Events including Inter-regional Country Championships	11 country regions and 8 metro associations	11 country regions and 8 metro associations	11 country regions and 8 metro associations
Tennis Victoria Premier League	11 teams, 7 clubs	12 teams, 8 clubs	10 teams, 7 clubs
Tennis Victoria Country Week	217 teams, 27 grades		
General Tournaments	45 (conducted by 22 event partners)	38 (conducted by 24 event partners)	50 (conducted by 23 event partners)

TENNIS VICTORIA COUNTRY WEEK

Tennis Victoria Country Week returned to Wodonga Tennis Centre and Albury Lawn Tennis Club with a bumper entry list of 217 teams. Highlights of the week were the announcement of seven new Country Week Legends (see list below), new social events including Carnivale night at Wodonga's Junction Square and the pre-event threat of bushfires not affecting the event. Players were instead kept busy going from on court to off court with unpredicted rain delays. The wet weather did offer a chance for players to cool down from the usual Country Week heat.

2020 TENNIS VICTORIA COUNTRY WEEK LEGENDS

Sandra Allen - Wodonga, Joanne Dow - Inverloch, Kay Hanrahan

- Yarrawonga, Narelle Maxted - Shepparton, Neil Mitchell

- Walwa Jingellic, Eric Salter - Kilmore and John Tadd - Macedon.

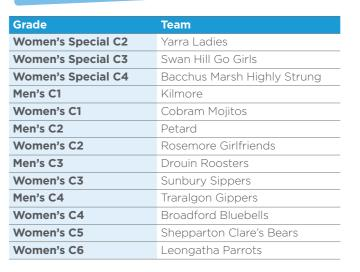
	2020	2019	2018
Teams	217	192	206
Players	1335	1222	1220
Grades	27	23	24
Host venue	Wodonga Tennis Centre	Shepparton & Mooroopna	Swan Hill Lawn Tennis & Croquet Club

2020 TENNIS VICTORIA COUNTRY WEEK RESULTS

Wodonga Tennis Centre and Albury Lawn Tennis Club

Grade	Team
Men's A Grade	Boosey
Women's A Grade	Maryborough Missiles
Men's Special B1	Beaconsfield Battlers
Women's Special B1	Shepparton Sistas
Men's Special B2	Interstate
Women's Special B2	Wodonga Whiskas
Men's Special B3	Leongatha Lumberjacks
Men's B1	Maffra Sam
Women's B1	Match Makers
Men's B2	Mt Prospect Hackers
Women's B2	Double Bubbles
Men's B3	St Arnaud Bye
Women's B3	Gippy Guns
Women's Special C1	Wellington Warriors





AUSTRALIAN AND STATE REPRESENTATION

AUSTRALIA

DAVIS CUP

GROUP D ROUND ROBIN FINALS VS **COLOMBIA**

November 2019 in Madrid, Spain **John Peers**

GROUP D ROUND ROBIN FINALS VS BELGIUM

November 2019 in Madrid, Spain **John Peers**

QUARTER FINALS VS CANADA

November 2019 in Madrid, Spain

John Peers

FIRST ROUND QUALIFIERS VS BRAZIL

March 2020 in Adelaide, Australia John Peers

JUNIOR DAVIS CUP

JUNIOR DAVIS CUP FINALS

September 2019 in Orlando, USA **Cooper White**

STATE

BRUCE CUP 2019

October 2019 in Menora, WA

BOYS

Maita Munyimani Aedan Nelson Michael Korobitsin Steven Klasan Ollie Elmslie Aurav Hu

GIRLS

Xavier Holt

Koharu Nishikawa Gabrielle Villegas Araya Burnside

Danielle Ioannou Bridget Mihulka Charlotte Vanstone McGrath Ava Beck

Finished: Third

PIZZEY CUP 2020

The 2020 Pizzey Cup was cancelled due to the COVID-19 pandemic.

2019 VICTORIAN STATE TEAMS

11/U AND 13/U AUSTRALIAN **TEAM CHAMPIONSHIPS**

ROD LAVER CUP (BOYS' 11/U)

June/July 2019 in Queensland

Baxter Errev Maita Munyimani Sam Simmonds Archie Stewart

Team Manager: Ashley Naumann Finished: Eighth

MARGARET COURT CUP (GIRLS' 11/U)

June/July 2019 in Queensland Ava Beck

Mahi Khore Koharu Nishikawa Charlotte Vanstone McGrath Team Manager: Olivia Rich Finished: Second

SPROULE STEPHENS CUP (BOYS' 13/U)

June/July 2019 in Queensland

Chris Alevizos Nicholas Jovanovski Bailey Liu Mudiwa Munyimani

Team Manager: Brett McLennan Finished: Third

MARY HAWTON TROPHY (GIRLS' 13/U)

June/July 2019 in Queensland

Jelena Cviianovic Chelsea Elliott Erin Maguire Emma Xu

Team Manager: Steve Blundell/Alex Jago Finished: Sixth

JUDY DALTON COUNTRY CUP

January 2020 in Melbourne

Charlie Alcock Logan Casev Isabella Crossman Chelsea Elliott

Team Managers: Matt Hicks and Jessica McCormack

Finished: Second

2019/20 VICTORIAN NATIONAL CHAMPIONS

2019 AUSTRALIAN GRASSCOURT CHAMPIONSHIPS

October 2019 in Western Australia

12/u Girls' Doubles - Isabella Crossman and Amelia Zylberman

2018 AUSTRALIAN CHAMPIONSHIPS

December 2019 in Melbourne

12/u Girls' Doubles - Gabrielle Villegas 16/u Girls' Doubles - Flena Micic

STATE RANKINGS AS AT 30 JUNE 2020

MEN (OPEN)

Marc Polmans Andrew Harris 3. Davne Kellv 4. John Peers

5. Jacob Grills 6. Matthew Romios

Aaron Addison 8 Jai Corbett

9. Lucas Vuradin 10 Christopher Guccione

BOYS' 18/U

Birth years 2002 and younger

- 1. Alex Bulte
- 2. Cooper White
- 3. Enzo Aguiard
- 4. Matthew Bosancic
- 5. Junyi Tang 6. Darcy Nicholls
- 7 Dwaine Jordan Duncan
- 8. Wihan Van Der Merwe
- 9. John Amato
- 10. David Qariagus

BOYS' 16/U Birth years 2004 and younger

1. Amor Jasika

- 2. Tawananyasha Manzvera
- 3. Luka Vuglar 4. Cooper Errev
- 5. Marko Pavicic
- 6. Benjamin Ancheta
- 7. Alan Lahia
- 8. Marcus Nield 9. Jack Calleri
- 10. Joshua Jack Mercuri

BOYS' 14/U

Birth years 2006 and younger

- 1. Nicholas Jovanovski
- 2. Mudiwa Munyimani
- 3. Bailev Liu
- 4. Michael Korobitsin
- 5. Maita Munyimani 6. Luca Connaughton
- 7. Steven Klasan
- 8. Nenyasha Manzvera
- 9. Kosta Mandikos 10. Cruz Hewitt

BOYS' 12/U

Birth years 2008 and younger

- 1. Maita Munvimani
- 2. Cruz Hewitt
- 3. Nikolas Baker
- 4. Archie Stewart
- 5. Daniel Jovanovski
- 6. Ymerali Ibraimi
- 7. Dimitri Bagaric
- 8. Evan Vasiliadis
- 9. Cooper Pearson
- 10. Danny Yan

WOMEN (OPEN)

- 1. Arina Rodionova
- 2. Destanee Aiava
- 3. Jaimee Fourlis
- 4. Daria Gavrilova
- 5. Zoe Hives
- 6. Olivia Rogowska 7. Belinda Woolcock
- 8. Alana Parnaby
- 9. Laura Lawrence Ashlev
- 10. Ramona Mataruga

GIRLS' 18/U

Birth years 2002 and younger

- 1. Olivia Symons
- 2. Amy Stevens
- 3. Eloise Swarbrick
- 4. Elena Micic
- 5. Klaire Elkin
- 6. Leann Serna
- 7. Jemma Shirley Carbis
- 8. Kiana Mokhtari
- 9. Pearl Jansz
- 10. Ruby Grace Rothman

GIRLS' 16/U

Birth years 2004 and younger

- 1. Elena Micic
- 2. Leann Serna 3. Ruby Grace Rothman
- 4. Eliza Dunbar
- 5. Roisin Gilheany
- 6. Zahra Arthur 7. Whitney Guan
- 8. Stefi Webb
- 9. Lara Bond

10. Zali Morris GIRLS' 14/U

- Birth years 2006 and younger
- 1. Chelsea Elliott 2. Amelia Zvlberman
- 3. Gabrielle Villegas
- 4. Mahi Khore 5. Kate Smith
- 6. Araya Burnside 7. Isabella Crossman
- 8. Charlotte Vanstone

McGrath

9. Bridget Mihulka 10. Zara Lumanovski

GIRLS' 12/U

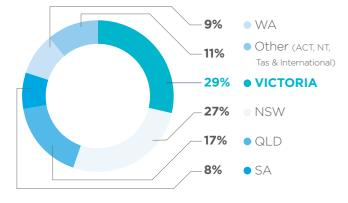
Birth years 2008 and younger

- 1. Koharu Nishikawa
- 2. Ava Beck
- 3. Jasmine Mathew
- 4. Ruby Ward
- 5. Savannah James
- 6. Zahna Assi 7. Sabrina Gauci
- 8. Arabelle Mancini
- 9. Ruby Kirkwood 10. Khvati Parikshit

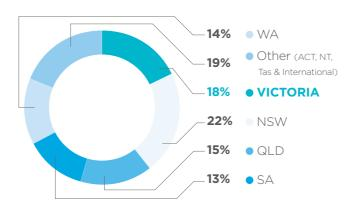
The above rankings are taken from the Australian Rankings that are published fortnightly by Tennis Australia. The rankings are calculated by taking players tournament results in both singles and doubles over the previous 12 month period from Junior Tournament, Australian Money Tournaments, ITF Juniors, ITF Futures, ATP Challenger, ATP & WTA tournaments and the 4 Grand Slams. Please note that the above rankings were only calculated until 15 March (Week 11) 2020, due to the suspension of all tennis events as a result of the COVID-19 pandemic.

26 | Tennis Victoria Annual Report 2019-20

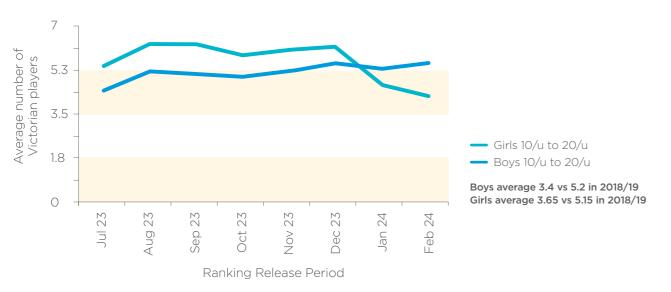
PLAYERS WITH AN AUSTRALIAN RANKING



PLAYERS IN JUNIOR NATIONAL CHAMPIONSHIPS



VICTORIAN PLAYERS WITH A TOP 25 AUSTRALIAN RANKING IN THEIR BIRTH YEAR



PLACES TO PLAY

Facilities and their management

Book a Court

With 46% of all Book a Court venues across the country, we are extremely proud to have 111 Victorian tennis clubs able to enhance their offer to members and the local community thanks to the Book a Court system and technology. These forward-thinking clubs are able to provide a great customer experience for their community and have a vastly reduced admin burden thanks to the automation of the system. Thanks to these Clubs, over \$650,000 in court bookings was invested back into the tennis community this year.



"To finish on a high note, **Book a Court has been a** success - it has brought in extra income (amazing amount) which will help us upgrade the courts, it has brought in a lot of locals in and many have joined, and it allowed us to keep operating through some of the earlier restrictions. And because they had to, members have become used to using the system now." - Fiona Raitt at **Kew Tennis Club**

Facility Audits

Tennis Victoria is committed to supporting and developing clubs and communities in the delivery of enjoyable and accessible tennis experiences. The gathering of data to provide us with a clear current 'state of play' from a facilities perspective is vital to the success of this work. The data enables Tennis Victoria to make informed decisions to support and improve tennis across the State. The Places to Play team commenced data collection by undertaking a state-wide tennis infrastructure audit, comprising a basic assessment of courts, lighting, fencing, grounds and surrounds and clubhouse facilities.

With over 1250 venues throughout the State, it was a comprehensive process and by the time COVID-19 halted operations in March, 66% of country Victoria and 21% of metro Melbourne venues had been audited.

Facilities Framework 2025

Tennis Victoria's Places to Play Key Directions to 2020 outlined the case for investment in new tennis facilities from 2015-2020. It recognised the need for Tennis Victoria to work closely in partnership with venue owners to support refurbishing existing facilities and to develop appropriate operational and management arrangements to ensure all our facilities are thriving and welcoming for players. During 2019-20 we undertook a review to update our Kev Directions for 2020-25. COVID-19 has inevitably caused a delay in completing this update, but we will resume in the new financial year ensuring we have the evidence and data needed to guide facilities planning and investment.



SUPPORT

KNOWN EXAMPLES OF COMPLETED **FACILITY INVESTMENT 2019/20** FINANCIAL YEAR

Name of Club/Facility	Total Cost
Project: Courts	
Bacchus Marsh LTC (Moorabool)	\$550,000
Bayside College (Hobsons Bay)	\$443,000
Boneo TC (Mornington Peninsula)	\$108,850
Dandenong TC (Dandenong)	\$361,465
Heathmont College (Maroondah)	\$80,000
Ivanhoe TC (Banyule)	\$160,000
Keilor Park TC (Brimbank)	\$528,551
Killara Primary School (Hume)	\$1,550
Kilmore TC (Mitchell)	\$968,350
Kooyong LTC (Stonnington)	\$35,800
Mansfield Shire	\$146,700
Monbulk TC (Yarra Ranges)	\$375,390
Riddells Creek TC (Macedon Ranges)	\$438,978
Selby TC (Yarra Ranges)	\$350,000
St Mary's Greensborough (Banyule)	\$263,742
Stratford TC (Wellington)	\$509,000
	\$5,321,376
Project: Lighting	
Bialik College (Boroondara)	\$42,500

Blackburn TC (Whitehorse)	\$157,058
East Camberwell TC (Boroondara)	\$77,800
Rosanna TC (Banyule)	\$51,000
South Hawthorn TC (Boroondara)	\$59,700
Warrandyte TC (Manningham)	\$137,617
	\$525,675
Project: Book a Court	
Airport West TC	\$14,030
Avondale Heights TC	\$13,015
Box Hill TC	\$14,831
Buckley Park TC	\$14,030
Burden Park TC	\$14,626
Burwood TC	\$12,440
Camberwell Junction TC	\$12,224
City of Camberwell TC	\$13,238
Clyde TC	\$14,894
Cranross TC	\$13,369
Croydon TC	\$13,624
Doutta Galla TC	\$13,194
East Coburg TC	\$14,978
Greensborough TC	\$26,126
Hallam TC	\$12,554
Healesville TC	\$14,485
Highmoor Uniting TC	\$14,455
Highton TC	\$17,736
Kew TC	\$13,379
Koo Wee Rup TC	\$14,087
Lois Twohig Reserve Tennis Venue / Heritage TC	\$13,290
Maribyrnong Park TC	\$12,983

Mayors Park TC	\$14,626		
Murrumbeena TC	\$13,421		
Ocean Grove TC	\$21,055		
Spring Gully TC	\$21,717		
Springvale North TC	\$13,844		
Springvale South TC	\$11,185		
St Albans East TC	\$18,334		
Strathmore TC	\$14,030		
Surf Coast TC - Jan Juc	\$13,813		
Surf Coast TC - Torquay	\$17,794		
Tullamarine TC	\$17,118		
Williams Landing TC	\$16,163		
Yan Yean TC	\$12,109		
	\$522,797		
Project: Combination of Above			

	40== 37.07
Project: Combination of A	bove
St Albans East TC (Brimbank)	\$3,813,000
Balwyn Park TC (Boroondara)	\$1,590,000
Kyneton DTC (Macedon Ranges)	\$680,000
Harrow TC	\$668,000
	\$6,751,000

Project: Tennis Facility Au Planning	dits &
Ballarat Regional TC (Ballarat)	\$2,550
East Coburg TC (Moreland)	\$1,720
Horsham Sports Precinct (Horsham)	\$1,250
Merrigum Recreation Reserve (Shepparton)	\$17,000
Murtoa TC (Yarriambiack)	\$1,800

Nambrok TC (Wellington)	\$3,280
Robinvale LTC (Swan Hill)	\$3,000
Traralgon TA (Wellington)	\$1,800

\$32,400

Grand Total Known \$13,153,248

Youth Development

The Future Leaders program continued in 2019/20 with 33 students graduating from the program in January 2020. The graduates contributed a minimum of 1320 hours to their community tennis clubs including projects focusing on junior participation, social media and marketing, fundraising and sponsorship and club events.

Supporting youth development included the continued relationship with SEDA College offering students work placements and valuable industry experience at many of our events

Player Support Program

There were 69 junior players in the 2020 Player Support Program.

Victorian players in the Top 50 Australian Ranking for their birth year are invited

into the program. Players must be born between the birth years of 2004 - 2009 to be eligible.

The program is designed to complement a player's regular training and continues to provide match play opportunities for highly ranked Victorian juniors from across the state.

Tennis Victoria is proud of our continuing relationship with SEDA College, offering students work placements and valuable industry experience at many of our events. We are constantly impressed with the calibre of students joining us from this program, many of whom we know go on to be leaders in the sport sector after their time with us. Many thanks to SEDA College and all the students who supported us this year.

Coaching

The Victorian Coaching Team support our coaching network to deliver safe and inclusive experiences for their players; and enjoy positive and productive relationships with their clubs. This involves working with coaches in their own environments on their on-court program and running their

business. Adding value in this way includes providing resources around the employment of staff; upskilling to deliver best practice programming; and connecting coaches with the Schools or Inclusion team for specialist skills. The team works closely with the Tennis Australia Coach Membership and Education teams so coaches can gain maximum benefit from their membership and access the education pathway.

The Tennis Australia Coach Education pathway has achieved Gold Level recognition by the International Tennis Federation and creates multiple opportunities for coaches to pursue their career. We are committed to developing a strong coaching workforce to drive the sport in clubs and venues across Victoria. From entry level options to nationally recognised VET qualifications these courses provide world class education and critical training in Safeguarding children.



Coaching Courses

2019/20		2018/19			2017/18		
	Number of courses offered	Number of course participants	Number of courses offered	Number of course participants	Number of courses delivered	Number of course participants	
High Performance Coaching Qualification	1	3	0	0	0	0	
Master Club Professional Coaching Course	0	0	1	5	0	0	
Club Professional Coaching Qualification	1	16	0	0	1	17	
Junior Development Coaching Course	3	39	2	41	2	32	
Community Coaching Course	4	32	2	44	5	85	
Foundation Coaching Course (Previously Intro to ANZ Tennis Hot Shots)	10	75	15	140	4	53	
Total Tennis Australia Coach Members	938		1051		961		
Total qualified Tennis Australia Coach Members	634		649		636		
Total Workshops Offered	38		50		65		
Total Workshop Attendees			810		967		
Total Coach Check-Ins	952		42				
	Note: Due to courses and were postpon March 2020 o	vorkshops ed from	Note: Due to of the Club Pr Coaching Cou not offered in	rofessional urse it was	Shots is no lo course. Found Course is now coaching cou conducted by	o ANZ Tennis Hot nger a coaching dation Coaching of the entry point rse. NSPP are now of the Schools Team ach Development.	

Officials

Tennis Australia support the development of Officials in Victoria through various courses and programs. A list of the offerings for 2019/20 are below.

Officials	2019/20		
	Number of courses offered	Number of course participants	
Long lines	2	25	
Cross lines (Intro & Advanced)	N/A	N/A	
National Chair Program	1	15	
Total registered members	250		
Total qualified registered members	250	75	



AWARDS

Below is a list of various Tennis Victoria awards presented in 2019/20. For the full historical list of award recipients, please visit tennis.com.au/vic/about/honour-roll

MOST OUTSTANDING CLUB OR CENTRE

2018/19 Kyvalley Tennis Club

VOLUNTEER ACHIEVEMENT

2018/19 Ray Reymers

MOST OUTSTANDING TOURNAMENT

2018/19 Yarrawonga Easter Tournament

SUPPORTING TENNIS - LOCAL GOVERNMENT RECOGNITION

2018/19 Mornington Peninsula Shire

MOST OUTSTANDING SCHOOL

2018/19 Nagambie Primary School

COACHING EXCELLENCE CLUB OR CENTRE

2018/19 Yvonne Fantin

MOST OUTSTANDING **35+ TENNIS SENIOR**

2018/19 Shirley Whitaker

MOST OUTSTANDING ATHLETE WITH **A DISABILITY**

2018/19 Dylan Alcott

MOST OUTSTANDING COMPETITION

2018/19 Central Wimmera Tennis Association Section 5 Match Play Orange Ball

EXCELLENCE IN OFFICIATING

2018/19 Phillip Goodman

MOST OUTSTANDING INCLUSION INITIATIVE

2018/19 Victorian Blind Tennis Program

JUNIOR ATHLETE OF THE YEAR (MALE AND FEMALE)

2018/19 Cooper White and Amy Stevens

VICTORIAN COMMUNITY CHAMPION

2020

Metro Tom Keel, Carlton Gardens

Tennis Club

Country Fiona Walker, Riddells Creek Tennis Club

HONORARY LIFE MEMBERS

An award to recognise outstanding service to Tennis Victoria (the Victorian Tennis Association).

1981 Ian Carson, John Diggle, Jim Entink, Geoff Kerr; 1982 Harry Shilton; 1985 Kevin Howard, Alan Urban; 1986 Albert Jacoby; 1987 Peter Bellenger; 1994 John Fraser; 1995 Geoff Peters; 1999 Ian Occleshaw; 2004 Hamish Macmillan; 2006 Roma Shipp; 2010 Kevin Bolton; 2012 Geoffrey Stone; 2014 Graeme Cumbrae-Stewart: 2015 David Stobart; 2018 Maria Keys; 2019 Judy Dalton.

VICTORIAN SPIRIT OF TENNIS AWARD

This award is to recognise a significant and valuable contribution to the advancement or popularity of the sport in any field (formerly the Victorian Centenary of Tennis Award). The recipient must be born in Victoria or have lived the majority of their life as a Victorian resident.

2018/19 Norman Cahill

HIGHLY COMMENDED SERVICE AWARDS

An award to recognise people who have demonstrated their contribution to the sport of tennis through outstanding and exemplary service to any one or more of the State Tennis Association's affiliated tennis clubs and/or associations and/or member organisations. Service to other tennis related bodies may also be recognised.

Steve Baldry. David McNamara

TENNIS SERVICE AWARDS

An award to recognise people who have demonstrated their contribution to the sport of tennis through devoted and significant service to any one or more of the State Tennis Association's affiliated tennis clubs and/or associations and/or member organisations. Service to other tennis related bodies may also be recognised.

Lynn Kimber, Michael Leeder. Victor Blitsas, Janet Towns, Marc Olynyk



PARTNERSHIPS

Tennis Victoria continued to partner with various stakeholders to support events, deliver programs and create a variety of playing opportunities and safe and inclusive venues for tennis participants.

Tennis Victoria partnered with Kooyong Lawn Tennis Club to support the Kooyong Classic, providing the biggest 'Play Tennis' zone to date. This saw children and adults enjoying time away from the court between matches and having a go at some fun tennis games to spark their interest to pick up a racquet back at home.



We were again fortunate to occupy the lawn tennis courts at Government House on the Australia Day Open Day providing visitors an opportunity to have a hit on these beautiful courts

Tennis Victoria partnered again with the Premiers' Active April program in 2020. Unfortunately, due to the impact of COVID-19, many activities in the program couldn't be fulfilled. We continued to encourage people to have a hit in their backyards or driveway while tennis venues were closed.

ACE Grants

Tennis Victoria's Accessibility, Community, Equality (ACE) Grants continued to support clubs, coaches and associations to engage with people who may otherwise have difficulty in accessing our sport.

Through these grants, Blind Sport and Recreation Victoria continued their Blind and Low Vision programs at Melbourne Park and Deaf Children Australia provided playing opportunities for children who are deaf or hard of hearing.



We would like to thank Sport and Recreation Victoria for their ongoing support in the continuation of the ACE Grants program through the Victorian Government's Together More Active scheme.

Autism

Together with Tennis Australia, we launched a new resource Coaching Players with Autism to give tennis coaches across the State confidence and knowledge to provide quality tennis experiences for players on the autism spectrum.

We loved seeing players in action through our social media photo competition You can't be what you can't see which saw our winner enjoy an experience at the Australian Open. We would again like to thank Sport and Recreation Victoria for their ongoing support.

Multicultural Programs and Projects

Tennis Victoria partnered with Moreland City Council, Merri Health and tennis clubs

in Fawkner as part of Council's Count Me In Too initiative.

This initiative engaged with Muslim Women and their children to provide them with great tennis experiences. The initiative saw the development of local partnerships to support the sustainability of the programs developed. We would like to thank the Department of Multicultural Affairs for their support of this initiative.

Movement Disorder Foundation

In October 2019, 13 Specialist/Special Development Schools enjoyed a day at Melbourne Park participating in modified tennis activities and a red ball tennis competition in the first, of what we hope will be many, MDF State Gala Days. This event was a highlight for many students after learning tennis at their school with the support of their teachers and local coaches. Some talented students were also picked for the first junior development squad in Victoria for players with an intellectual impairment. We were also thrilled to host seven coaches and nine teachers at our workshop, Teaching Tennis for players with a disability.

Gender Equality Pilot Project

Following an extension of funding, and based on the pilot's initial success, we were able to take our learnings and work with a further 5 clubs on how best to embed gender equality practices. Time has been spent upskilling the delivery team and defining an implementation process (including the development of resources) aimed at supporting staff and clubs who wish to place a gender lens to their club operations. We thank the Office for Women and the Office for Women in Sport and Recreation for their ongoing support of this initiative.

AFFILIATES

Tennis Victoria Affiliates

Tennis Victoria continues to be proud to partner with our affiliates to provide playing opportunities to Victorian communities. Supporting each other through programming, safe and inclusive venues and community integration, we are better together.

Tennis Victoria Affiliates in 2019/20 were (in alphabetical order):

787 Tennis Club Aintree Tennis Club Aireys Inlet & District Tennis Club Airport West Tennis Club Albert Park Lawn Tennis Club Albion Tennis Club Alcheringa Tennis Club Alexandra Lawn Tennis Club All Saints Newtown Tennis Club Allambee Mirboo & District Tennis Association Allans Flat Tennis Club



Altona Tennis Club Anglesea Tennis Club

Antwerp Tennis Club Anzac Park Tennis Centre Apollo Bay Tennis Club Ararat City Tennis Club Ardrie Park Tennis Club Arkona Tennis Club Ascot Vale Tennis Club Inc Ashburton Uniting Tennis Club Aspendale Tennis Club

Australian Davis Cup Tennis Foundation Avenel Tennis Club Avoca Tennis Club Avondale Heights Tennis Club Axedale Tennis Club Bacchus Marsh Lawn Tennis Club Bairnsdale Tennis Club Ballan Tennis Club Ballarat Lawn Tennis Club Ballarat Regional Tennis Centre

Balnarring Tennis Club Balwyn Park Tennis Club Bannockburn Tennis Club Banyule Tennis Club Baranduda Tennis Club Barclay Tennis Academy Barham Lawn Tennis Club Baromi Tennis Club Barongarook Community Tennis Club

Barwon Downs Tennis Club Barwon Heads Tennis Club Basterfield Park Tennis Club Batterham Park Tennis Club

Barry Road Tennis Club

Baulkamaugh Tennis Club Baw Baw Tennis Association Bayles Tennis Club Bayside Regional Tennis Association Bayswater North Tennis Club Bavview Tennis Club Beaconsfield Tennis Club



Bealiba Tennis Club Bears Lagoon Tennis Club Beaufort Tennis Club Beaumaris Community Tennis Club Beaumaris Lawn Tennis Club Beeac Tennis Club Beechworth Lawn Tennis Club Belgrave Heights Tennis Club Belgrave Tennis Club Belvedere Park Tennis Club Bena Tennis Club Benalla & District Tennis Association Benalla Gardens Tennis Club Benalla Lawn Tennis Club Bendigo District RSL Tennis Club Bendigo Tennis Association

Bentleigh Rec Tennis Club Berwick & District Tennis Association Berwick Tennis Club Beveridge Tennis Club Birchip Tennis Club

Box Hill Tennis Club Briagolong Tennis Club Bridgewater Lawn Tennis Club Bright Tennis Club



Birregurra Tennis Club Bittern Tennis Club Black Rock Sports Club Blackburn Tennis Club Boneo Tennis Club Bonnie Doon Tennis Club Boorhaman Tennis Club Boort Lawn Tennis Club Boroondara Tennis Centre Brim Tennis Club Brimpaen Tennis Club Broadford & District Ladies Tennis Association Broadford District Junior Tennis Association Broadford Tennis Club Broadwater Tennis Club Brooklyn Tennis Club Bruce Park Tennis Club

Buangor Tennis Club Buckley Park Tennis Club Bulla Village Tennis Club Bulleen Tennis Club Bullengarook Tennis Club Buln Buln Tennis Club Bunbartha Tennis Club Bundoora Tennis Club Buninyong & District Tennis Association Buninyong Community Tennis Club Bunyip Tennis Club Burden Park Tennis Club Burnt Bridge Tennis Club Burwood Tennis Club Byrneside Tennis Club Cal Gully Tennis Club Calivil Lawn Tennis Club Camberwell Junction Tennis Club Cambridge Tennis Club Campaspe Tennis Association Canterbury Tennis Club Cardinia Tennis Club Carlton Gardens Tennis Club Carmelite Middle Park Tennis Club Caroline Springs Tennis Club Carrum Downs Tennis Club Casa D'Abruzzo (Epping) Tennis Club Casterton & District Tennis Association Castlemaine & District Tennis Association Castlemaine Lawn Tennis Club Catani Tennis Club Caulfield Park Tennis Club Caulfield Recreation Tennis Club

Cavendish & District Tennis Association Cavendish Tennis Club Centenary Park Tennis Club Central Park (Horsham) Tennis Club Central Park (Shepparton) Tennis Club Central Wimmera Tennis Association Centre Court Indoor Centre Ceres Tennis Club Chadstone Tennis Club Charam Tennis Club Charlton Lawn Tennis Club Chelsea Heights Tennis Club Chelsea Lawn Tennis Club Chelsworth Park Tennis Club Chiltern Tennis Club Chirnside Park Country Club Christ Church (Warrnambool) Tennis Club Churches (Kyabram) Tennis Club Churchill Tennis Club City of Camberwell Tennis Club Clarinda Tennis Club Clifton Creek Tennis Club Clifton Hill Tennis Club Clifton Springs Tennis Club Club Mandalay Clyde Tennis Club Coatesville Tennis Club Cobden & District Tennis Association Cobram Lawn Tennis Club Coburg Tennis Club Cockatoo Tennis Club Cohuna Lawn Tennis Club

Colac Indoor Tennis Centre

Colac Lawn Tennis Club Colbinabbin Tennis Club Coleraine & District Tennis Association Cororooke Tennis Club Corryong Tennis Club Craigieburn Tennis Club Cranbourne South Tennis Club Cranbourne Tennis Club Cranross Tennis Club Crib Point Tennis Club Crossroads Tennis Club Crowlands Tennis Club Crovdon Tennis Club Cudgewa Tennis Club Currawong Tennis Club Dandenong Tennis Club

Darraweit Guim Tennis Club

Daylesford Lawn Tennis Club

Deans Marsh Tennis Club

Deepdene Tennis Club

Deer Park Tennis Club

Delahey Recreation Club

Diamond Creek Tennis Club Diamond Valley Tennis Association Diggers Rest Tennis Club Dimboola & District Tennis Association Dimboola Tennis Club Dingee & District Lawn Tennis Courts Dingley Tennis Club Donald Lawn Tennis Club Doncaster Tennis Club Donvale Tennis Club Douglas Tennis Club Doutta Galla Tennis Club Doveton Tennis Club Dromana Tennis Club Drouin Tennis Club Drung South Tennis Club Drysdale Tennis Club Dumbalk North Tennis Club Dunkeld Tennis Club Dunnstown Tennis Club Dunstan Park Tennis Club Eaglehawk & District Tennis Association Eaglemont Tennis Club East Burwood Tennis Club Fast Camberwell Tennis Club East Coburg Tennis Club East Croydon Kilsyth Tennis Club East Malvern Tennis Club East Preston Park Tennis Club East Ringwood Tennis Club

Dendy Park Tennis Club

Derrinallum Tennis Club

Devon Meadows Tennis Club

38 | Tennis Victoria Annual Report 2019-20

Eastern Districts Tennis Club
Eastern Districts Women's Tennis
Association

Eastern Region Tennis

Echuca Lawn Tennis Club

Echuca South Tennis Club

Echuca Village Tennis Club

Eckersley Tennis Club

Eddington Tennis Club

Eden Park Tennis Club

Edi Upper Tennis Club

Eildon Park Tennis Club

Eildon Tennis Club

Elaine Tennis Club

Eldorado Tennis Club

Eley Park Tennis Club

Elliminyt Tennis Club

Elmhurst Tennis Club

Elmore Tennis Club

Elsternwick Park Tennis Centre

Eltham Tennis Club

Elwood Park Tennis Club

Emerald Tennis Club

Endeavour Hills Tennis Club

Epping Tennis Club

Essendon Tennis Club

Essex Heights Tennis Club

Euroa Lawn Tennis Club

Everton Tennis Club

Fawkner Park & Powlett Reserve Tennis

Centre

Fawkner Tennis Club

Ferntree Gully Tennis Club

Ferny Creek Tennis Club Fish Creek Tennis Club

Fitzroy Tennis Club

Flinders Tennis Club

Flowerdale Tennis Club

Flynn Tennis Club

Forrest Tennis Club

Foster Tennis Club

Fountain Gate Tennis Club

Frankston East Tennis Club

Frankston Tennis Club

Fyans Park Tennis Club

Gannawarra Tennis Club



Garvoc Tennis Club
Geelong Coast Tennis Association
Geelong East Uniting Church Tennis Club
Geelong Lawn Tennis Club
Geelong West Tennis Club
Georges Creek Tennis Club
Girgarre Tennis Club
Gisborne Tennis Club

Gladeswood Reserve Tennis Club

Gladstone Park Tennis Club

Glen Eira Tennis Club

Glen Waverley Tennis Club

Glenburn Tennis Club

Glencairn Tennis Club

Glendearg All Saints Malvern Tennis Club

Glengarry Tennis Club

Glenhuntly Tennis Club

Glenroy Tennis Club

Glenvale Tennis Club

Gloucester Tennis Club

Goorambat Tennis Club

Gordon Tennis Club

Goroke Tennis Club

Goulburn Murray Lawn Tennis Association

Grace Park Hawthorn Club

Grace Valley Tennis Club

Gracedale Park Tennis Club

Grahamvale Tennis Club

Grantville Tennis Club

Granya Tennis Club

Great Western Tennis Club

Green Gully Tennis Club

Greensborough Tennis Club

Greenvale Tennis Club

Grenville Tennis Club

Greythorn Park Tennis Club

Grovedale Tennis Club

Gunbower Lawn Tennis Club

Guy Turner Reserve Tennis Club

Haddon Tennis Club

Hadfield Tennis Club

Hallam Tennis Club

Hallora Tennis Club

Hallston Tennis Club

Hamilton Lawn Tennis Club

Hamlyn Park Tennis Club

Hampden Tennis Association

Hampton Park Tennis Club

Hampton Tennis Club

Hanging Rock Tennis Club

Harcourt Tennis Club

Harkaway Tennis Club

Harrow Tennis Club

Harston Tennis Club

Hartwell Tennis Club

Hastings Tennis Club

Haven Tennis Club

Hawkesdale & Purnim Tennis Association

Hawksburn Tennis Club

Hawthorn Tennis Club

HE Parker Reserve Tennis Club

Healesville Tennis Club

Heatherdale Tennis Club

Heathmont Tennis Club

Heidelberg & Districts Tennis Association

Heritage Tennis Club

Heyfield Tennis Club

Heywood Tennis Club

Highett Tennis Club

Highmoor Uniting Tennis Club

Highton Tennis Club

Hillcrest Tennis Club

Hillside Tennis Club

Hoddles Creek Tennis Club

Holy Saviour Tennis Club

Homers Tennis Club

Hopetoun Tennis Club

Hoppers Crossing Tennis Club

Horsham Ladies Tennis Club

Horsham Lawn Tennis Club

Howitt Park Tennis Club

Hume Tennis and Community Centre

Huntly Tennis Club

Hurlingham Park Tennis Club

Hurstbridge Tennis Club

Illowa Tennis Club

Inglewood Lawn Tennis Club



International Tennis Club of Australia
Inverleigh Tennis Club
Inverloch Tennis Club
Ironbark Tennis Club
Ivanhoe Tennis Club
Jeparit Tennis Club
Kalkee Tennis Club
Kalorama Mt Dandenong Tennis Club
Kananook Tennis Club
Kangaroo Ground Tennis Club
Kaniva Community Tennis Centre

Karingal Drive Tennis Club Greensborough

Kensington Community Recreation Centre

Karramomus Tennis Club

Katamatite Tennis Club

Katandra West Tennis Club

Kawarren Tennis Club

Keilor East Tennis Club

Keilor Park Tennis Club

Keilor Tennis Club

Kenny Park Tennis Club

Keon Park Tennis Club

Kerang Lawn Tennis Club

Kew Tennis Club

Keysborough Tennis Club

Khancoban Tennis Club

Kialla Park Tennis Club

Kiewa & Talgarno District Tennis

Association

Kiewa Tennis Club

Kilmore Tennis Club

Kinglake Ranges Tennis Club

Kings Park Tennis Club

Kingsbury Tennis Club

Kingsville Tennis Club Knox City Tennis Club

Knox District Night Tennis Association

Knox Gardens Tennis Club
Knoxfield Tennis Club

Koo Wee Rup Tennis Club

Koondrook Tennis Club

Koonung Park Tennis Club

Koonwarra Swans Tennis Club

Kooyong Lawn Tennis Club

40 | Tennis Victoria Annual Report 2019-20 | 41

Korrine & District Tennis Association
Korumburra Tennis Club
Kowree Tennis Association
Kurunjang Park Tennis Club
Kyabram District Tennis Association
Kyabram Lawn Tennis Club
Kyneton & District Tennis Club



Kyvalley Tennis Club Laharum Tennis Club Lake Bolac Tennis Club Lake Meran Tennis Club Lakes Entrance Tennis Club Lakeview Tennis Club Lalor Tennis Club Lancefield Tennis Club Landsborough Tennis Club Lang Lang Tennis Club Langwarrin Tennis Club Lara Tennis Club Latrobe University Tennis Club Latrobe Valley Tennis Association Lauriston Lawn Tennis Club Laverton Park Tennis Club

Le Page Tennis Club
Legend Park Tennis Club
Leitchville Tennis Club
Lemnos Tennis Club
Leongatha North Tennis Club
Leongatha Tennis Club
Leopold Tennis Club
Lethbridge Tennis Club
Lilydale & District Night Tennis Association
Lilydale Tennis Club
Liston Tennis Club
Little River Tennis Club
Loch Sport Tennis Club
Lockington Bamawm United Lawn Tennis

Lock Sport Tennis Club
Lockington Bamawm United Lawn Tennis
Club
Lockwood Tennis Club
Loddon Valley Tennis Association
Long Beach Tennis Club
Long Island Tennis Club
Longford Tennis Club

Longlea Tennis Club
Lorne Country Club
Lower Plenty Tennis Club
Lum Reserve Tennis Club

Lunan Tennis Club Macarthur Tennis Club Maccabi Tennis Club

Macedon Ranges Tennis Association

Macedon Tennis Club
Macleod Tennis Club

Maffra Lawn Tennis Club

Maiden Gully Tennis Club

Maidstone Tennis Club

Mailors Flat Tennis Club Main Ridge Tennis Club Maldon Tennis Club Mansfield Tennis Association Mardan Tennis Club Maribyrnong Park Tennis Club Marnoo Tennis Club Marong & District Tennis Association Maryborough and District Tennis Association Maryborough Tennis Centre Maryknoll Tennis Club Mayfield Park Tennis Club MCC Glen Iris Valley Tennis Club MCC Kew McEwen Reserve Tennis Club Melbourne Churches Tennis Association Melbourne University Tennis Club



Melton South Tennis Club
Melton Twilight Tennis Association
MEMRL Tennis Association
Mentone Tennis Club
Merlynston Tennis Club

Metcalfe Tennis Club
Metro Masters Tennis Association
Metung Tennis Club
Middle Brighton Tennis Club
Mildura Lawn Tennis Club
Mill Park Tennis Club
Miller Park Tennis Club
Mininera Tennis Club

Mininera Tennis Club
Mirranatwa Tennis Club
Mitcham Tennis Club
Mitchell District Tennis Association
Moe Tennis Club

Monash University Tennis Club Monbulk Tennis Club

Montmorency Tennis Club

Montrose Tennis Club Moolap Tennis Club

Moomba Park Tennis Club

Moonambel Tennis Club

Moorabbin & District Junior Tennis Association

Mooralla Tennis Club

Mooroolbark Heights Tennis Club

Mooroopna Lawn Tennis Club

Mordialloc Tennis Club

Moriac Tennis Club

Mornington Tennis Club

Mortlake Tennis Association

Morwell Tennis Club

Mount Helen Tennis Club

Mountain District Ladies Tennis Association

Mountain Gate Tennis Club

Moyhu Tennis Club
Mt Beauty Tennis Club
Mt Carmel Tennis Club
Mt Eliza Tennis Club
Mt Evelyn Tennis Club
Mt Martha Tennis Club
Mt Moriac Tennis Club
Mt Prospect District Tennis Association



Mt Waverley Tennis Club
Mulwala Tennis Club
Murchison Tennis Club
Murrabit Tennis Club
Murrayville Lawn Tennis Club

Murrumbeena Tennis Club Murtoa Tennis Club Myrtleford Lawn Tennis Club Nagambie Tennis Club Nambrok Tennis Club Nandaly Tennis Club Nangiloc Tennis Club Napoleons Tennis Club Narre Warren North Tennis Club Narre Warren South Tennis Club Narre Warren Tennis Club Nathalia Lawn Tennis Club Natimuk Tennis Club Nautilus Tennis, Squash & Gym Navigators Tennis Club Neerim South District Tennis Club New Gisborne Tennis Club Newborough Tennis Club Newbridge Tennis Club Newcomb Tennis Club Newstead Tennis Club Nhill Lawn Tennis Club Nichols Point Tennis Club Noble Community Tennis Club Noble Park Tennis Club Noradiuha Tennis Club Norris Bank Tennis Club North Balwyn Tennis Club North Box Hill Tennis Club North Eastern Junior Tennis Association North Kew Tennis Club

North Park Tennis Club

North Ringwood Tennis Club

42 | Tennis Victoria Annual Report 2019-20 | 43

North Seaford Tennis Club North Suburban Junior Tennis Association North Suburban Night Tennis Association North Suburban Tennis Association North Sunshine Tennis Club Northcote Aquatic & Recreation Centre Northern District Lawn Tennis Association Notting Hill-Pinewood Tennis Club

Numurkah & District Hardcourt Tennis Association

Numurkah Lawn Tennis Club Nunawading Community Centre

Nullawil Lawn Tennis Club

Nunawading Tennis Club Nyora Tennis Club

Oak Park Tennis Club

Oakleigh Tennis Club

Ocean Grove Tennis Club

Officer Tennis Club

Old Students Tennis Club

Ormond Tennis Club

Our Lady Of The Nativity Tennis Club

Outtrim Tennis Club

Ouven Lawn Tennis Club

Overport Park Tennis Club

Pakenham Regional Tennis Centre

Pakenham Tennis Club

Pakenham Upper Tennis Club

Panton Hill Tennis Club

Park Orchards Tennis Club

Parkdale Tennis Club

Parkland Tennis Club

Parkville Tennis Club

Parkwood Tennis Club Patterson Lakes Tennis Club

Pax Hill Tennis Club

Pavnesville Tennis Club

Pearcedale Tennis Club

Peninsula Tennis Association

Pennyroyal Tennis Club



Peterborough Tennis Club Phillip Island Tennis Club Picola Tennis Club Pigeon Ponds Tennis Club Plenty Tennis Club Point Cook Tennis Club Point Lonsdale Tennis Club Polwarth & District Tennis Association Pomonal Tennis Club Poowong Tennis Club Port Albert Tennis Club Port Fairy Tennis Club Port Melbourne Tennis Club Portarlington Tennis Club Portland Lawn Tennis Club Power Street Reserve Tennis Club

Princes Hill Tennis Club

Pyramid Hill & District Lawn Tennis Club

Quantong Tennis Club

Queenscliff Tennis Club

Rainbow Tennis Club

Ranelagh Club

Raywood Tennis Club

Red Cliffs Lawn Tennis Club

Red Hill Tennis Club

Redesdale Tennis Club

Regent Tennis Club

Research Tennis Club

RhvII Tennis Club

Rich River Tennis Club

Riddells Creek Tennis Club

Ringwood Central Tennis Club

Riverside Tennis Association

RMIT University Sports Centre

Robinvale Lawn Tennis Club

Rochester Lawn Tennis Club

Rokewood Tennis Club

Romsey Tennis Club

Rosamond Tennis Club

Rosanna Tennis Club

Rosebud Tennis Club

Ross Creek Tennis Club

Rosswood Tennis Club

Rowville Tennis Club

Royal Ave (Sandringham) Tennis Centre

Royal Park Tennis Club

Royal South Yarra Lawn Tennis Club

Rupanyup Tennis Club

Rushworth Tennis Club

Rutherglen Tennis Club

Rye Tennis Club

Rythdale Tennis Club

Sacred Heart & St Andrews Tennis Club

Sale Tennis Club

Saltwater Reserve Tennis Centre

Sandhurst Club

Scoresby Wantirna South Tennis Club

Sea Lake Tennis Club

Sedgwick Tennis Club

Selby Tennis Club

Serpell Tennis Club

Serpentine Tennis Club

Seville Tennis Club

Seymour Tennis Complex

Shepparton & District Ladies Midweek

Tennis Association

Shepparton & District Tennis Association

Shepparton Junior Tennis Association

Shepparton Lawn Tennis Club

Shepparton North Tennis Club

Shoreham Tennis Club

Skipton Tennis Club

Smythesdale Tennis Club

Somers Tennis Club

Somerville Tennis Club

Sorrento Tennis Club

South Arapiles Tennis Association

South Bendigo Tennis Club

South Camberwell Tennis Club

South Gippsland Midweek Ladies Tennis

Association

South Gisborne Tennis Club

South Hawthorn Tennis Club

Southern Peninsula Tennis Association

Spring Gully Tennis Club

Springvale North Tennis Club

Springvale South Tennis Club

St Albans Fast Tennis Club

St Albans Geelong Tennis Club

St Andrews (Middle Brighton) Tennis Club

St Andrews (Shepparton) Tennis Club

St Andrews (Werribee) Tennis Club

St Andrews Gardiner Tennis Club

St Andrews Recreation Club

St Andrews Tennis Club

St Arnaud Lawn Tennis Club

St Brendan's (Shepparton) Tennis Club

St Christopher's (Syndal) Tennis Club



St Christopher's Tennis Club St Finbar's Tennis Club

St Francis Xavier (Montmorency) Tennis Club

St James (Brighton) Tennis Club St James (Ivanhoe) Tennis Club

St John's Catholic Tennis Club

St John's Uniting (Elsternwick) Tennis

St Josephs (Black Rock) Tennis Club

St Kevin's (Templestowe) Tennis Club

St Leonards Tennis Club St Liborius Tennis Club

St Luke's (Thomastown) Tennis Club

St Marys (Geelong) Tennis Club

St Marys (Greensborough) Tennis Club

St Michaels (Horsham) Tennis Club St Patricks (Mentone) Tennis Club

St Patricks (Murrumbeena) Tennis Club

St Pauls (Bentleigh) Tennis Club

St Pauls Apostle Tennis Club

St Stephens (Geelong) Tennis Club

St Thereses (Essendon) Tennis Club

St Thomas (Blackburn) Tennis Club

St Vincent's Tennis Club

St. Monica's Tennis Club

Stanhope Lawn Tennis Club

Stawell Tennis Club

Steels Creek Tennis Club

Stonnington Tennis Centres Stratford Tennis Club

Strathdale Park Tennis Club

Strathfieldsaye Tennis Club

Strathmerton Tennis Club Strathmore Tennis Club

Sunbury Lawn Tennis Club

Sunnyside Tennis Club

Sunraysia District Tennis Association

Sunshine Park Tennis Club

44 | Tennis Victoria Annual Report 2019-20 Tennis Victoria Annual Report 2019-20 | 45

Supergrasse Tennis Complex Surfcoast Tennis Club Surry District Tennis Association Sutherlands Creek Tennis Club Swan Hill Lawn Tennis & Croquet Club Swan Marsh Tennis Club

Svdenham Tennis Club Talbot Tennis Club Tally Ho Tennis Club

Tangambalanga Tennis Club

Tatura Lawn Tennis Club Tatyoon Tennis Club

Taylors Lakes Tennis Club

Teesdale Tennis Club

Telangatuk Tennis Club

Templestowe Park Tennis Club

Templeton Tennis Club

Tennis Ballarat

Tennis Coaches Australia Victoria

Tennis Geelong

Tennis Knox

Tennis Seniors Victoria

Tennis World Melbourne Park & Albert Reserve

Terip Terip Tennis Club

The Patch Tennis Club

Thorpdale Tennis Club

Timboon & District Tennis Association

Tongala Lawn Tennis Club

Toolamba Tennis Club

Toolern Vale Tennis Club

Toolondo Tennis Club

Tooradin Tennis Club

Toorak College Trafalgar Tennis Club Traralgon South Tennis Club Traralgon Tennis Association Trentham Tennis Club Tullamarine Tennis Club Tungamah Tennis Club Tyabb Tennis Club Tynong Tennis Club



Tyrendarra Tennis Club UC (Uniting Church) Tennis Club Undera Tennis Club Upper Beaconsfield Tennis Club Upper Gundowring Tennis Club Upper Murray Tennis Association Upwey South Tennis Club Upwey Tecoma Tennis Club Vasey Tennis Club Veneto Club Tennis Vermont South Tennis Club Vermont Tennis Club

VicTennis

Victoria Park Tennis Club

Victoria Valley Tennis Club

Victorian Catholic Lawn Tennis Association

Victorian Tennis Academy

Victory Park Tennis Club

Viewbank Tennis Club

Violet Town Tennis Club

Waaia Tennis Club

Wahgunyah Tennis Club

Wallan Tennis Club

Walpeup Tennis Club

Wandana Heights Tennis Club

Wandong Tennis Club

Wangaratta Hardcourt Tennis Association

Wangaratta Lawn Tennis Club

Wangoom Tennis Club

Wantirna Tennis Club

Warburton Tennis Club

Warncoort Tennis Club

Warragul Tennis Club

Warrandyte Tennis Club

Warrenheip Tennis Club

Warrnambool Indoor Tennis Centre

Warrnambool Lawn Tennis Club

Watsonia Tennis Club

Wattle Glen Tennis Club

Wattle Tennis Club

Waurn Ponds Tennis Club

Waverley Tennis

Wedderburn Lawn Tennis Club

Wellington Gippsland Tennis Association

Wellington Tennis Club Werribee Central Tennis Club Werribee Tennis Club West Brunswick Tennis Club West Gippsland Tennis Association West Lalor Tennis Club

Westall Social Tennis Club Western Region Tennis Association Western Suburbs Night Tennis Group Westernport Night Tennis Association

Westernport Tennis Club Westmeadows Tennis Club

Wheelers Hill Tennis Club

Whites Lane Mulgrave Tennis Club

Whitfield Tennis Club

Whittlesea Tennis Club

Whorouly Tennis Club

Wilby Tennis Club

Willatook Tennis Club

Willaura Tennis Club

Williams Landing Tennis Club

Williamstown Bayside Tennis

Williamstown Central Tennis Club

Williamstown Tennis Club

Willison Park Tennis Club

Willow Grove Tennis Club

Winchelsea Tennis Club

Wodonga Tennis Centre

Women's Tennis Foundation Wonga Park Tennis Club

Wonthaggi District Tennis Club

Woodend Tennis Club

Woodstock on Loddon Tennis Club

Woodvale Tennis Club Wooragee Tennis Club

Wycheproof & District Lawn Tennis Club

Yackandandah Tennis Club

Yalca North Tennis Club

Yallambie Tennis Club Yalla-Y-Poora Tennis Club

Yamala Park Tennis Club

Yan Yean Tennis Club Yannathan Tennis Club

Yarra Glen Tennis Club Yarra Junction Tennis Club

Yarragon Tennis Club

Yarram Country Club Tennis Club

Yarraville Tennis Club

Yarrawonga Lawn Tennis Club

Yea Tennis Club

Yellingbo Tennis Club

Yinnar Tennis Club

YMCA Greater Dandenong Tennis



46 | Tennis Victoria Annual Report 2019-20

Tennis Victoria Annual Report 2019-20 | 47

SUPPORTERS

MAJOR SUPPORTERS







OFFICIAL PARTNERS





PARTNERSHIPS AND INDUSTRY SUPPORT















TENNIS VICTORIA STAFF

Chief Executive Officer

Ruth Holdaway MBE

Tennis Deliver	y and Culture
----------------	---------------

Head of Tennis Delivery & Culture	Adam Crameri
Melbourne Metro - North West re	gion
Regional Tennis Manager - Metro North West	Stephanie Eshak
Club Development Officer - Metro West	Shivam Nawani
Club Development Officer - Metro Central	Jessica Oliver
Club Development Officer - Metro North	Jarryd Cutler
School Development Coordinator - Metro North West	Sean Walker

Melbourne Metro - East Regional Tennis Manager Michael Carnell - Metro East Club Development Officer Nathan Phillips - Metro South Club Development Officer Danielle Cornwall - Metro East Club Development Officer Dale Schmid - Metro South East School Development Coordinator Helen Owies - Metro South East

Picipodiffic Pictro IIIIIci	
Regional Tennis Manager - Metro Inner	Kelly Smith
Club Development Officer - Metro Inner East	Justin Cox
Club Development Officer - Metro Inner South	Jim Lekkas
C	M: L II D

Melbourne Metro - Inner

Tictio itilici Soutii		
School Development Coordinator	Michelle Barry	
- Metro Inner East		

Country - East	
Regional Tennis Manager - Country East	Justin Raiti
Club Development Officer - Country South East	Stephan Mikhail (Tanya Mason - maternity leave)
Club Development Officer - Country North East	Sam Condon
School Development Coordinator - Country East	Alastair Doherty
Country - West	
Regional Tennis Manager - Country West	Paul Senior
Club Development Officer - Country North West	Peter Bertoncini
Club Development Officer - Country South West	Cam Govan
Club Development Officer - Country Central West	Andrew Cronin
School Development Coordinator - Country South West	Jonathan Bence (Sarah Green - maternity leave)

Claudia Haeger
Tim McGrath

Insights and Communications	
Head of Insights and Communications	Gabriella Tobias
Marketing and Communications Manager	Tehani Suafoa
Digital Marketing Coordinator	Luca Gallo

Channels and Innovation Head of Channels & Innovation Bree Sharp Player Pathways Lead Andrew Reynolds Player & Event Support Jessica McCormack Administrator Tyler Krumholz Competitions Coordinator Tournaments & Events Lita Trimmings Administrator Shelly Hart Tournament & Events Coordinator Officials Development Sof Megas Coordinator* Inclusion Lead Tamatha Harding Project Leader - Inclusion Danielle Lowerson Inclusion Coordinator Melissa Stojanovic Places to Play Manager Fiona Young Places to Play Coordinator Tim Shellcot Book a Court Coordinator Jason Williams Match Play Coordinator Jessica Sneath

Coaching	
Head of Coaching	Rufus Keown
Senior Coaching Leader - Metro Inner & Country West	Paul Aitken
Coaching Leader - Metro North West & Country West	Lois Plowman
Coaching Leader - Metro East & Country East	Jon Watson
Coach Development Coordinator*	Emily Martin
Coach Development Coordinator*	Allan Boyle

List above accurate as at 30 June 2020 *Tennis Australia staff

Tennis Victoria would like to thank the following staff for their contribution to Victorian tennis in 2019/20:

Sean Munaweera, Kate-Lyn Perkin, Pete McDonald, Ken Jacobs, Narelle Holding, Belinda Kleverlaan, Virginia Wilkins, Katie Bass, Ana Barisic, Nick Hinneberg, Ken Barton.



BOARD AND COMMITTEES



Professor Emma Sherry



Anna Speedie



Phil Crouch



Caryle Demarte (from October 2019)



Kathryn Jolly



Simon Meadows



Jacqueline Pirone (from December 2019)



Peter Owen



Matti Clements

Mark Da Silva (to November 2019) Maria Keys

(to October 2019)

Audit and Risk Committee

lan Jenkins (Chair)

Phil Crouch

Jacqueline Pirone

Caryle Demarte (from 16 October 2019)

Kathryn Jolly (from 16 October 2019)

Brian Keane (from 11 December 2019)

Nominations Committee

Bronwyn Parry (Chair)

Adam Cossar

Ralph Muir-Morris

Kathryn Jolly (from 16 October 2019)

Anna Speedie

Matti Clements (to 16 October 2019)

Local Government Advisory Panel

Melanie Pratt (Cardinia Shire)

Damien Van Trier (City of Bayside)

lan Murphy (South Gippsland Shire)

Nicole Columbine (City of Knox)

Chris Saliba (Brimbank City Council)

Anna Speedie (City of Wodonga)

Campbell Atkins (Wyndham City Council)

State Team Selection Committee

Andrew Reynolds Jessica McCormack Steve Blundell Alex Jago Brett McLennan Ashley Naumann

Regional Team Events Advisory Panel

Cam Govan (Barwon)

Susie Grumley & Graham Charlton (Central Gippsland)

Jenny Jolliffe (Central Highlands)

Craig Radford (Central Highlands)

Mark Mills (Goulburn)

Sarah Crossman (Loddon Campaspe)

Russell Hart (Mornington Peninsula)

Peter Bertoncini (Northern Mallee)

Helen Papaevagelou (South West)

Sandra Casey (Wimmera)

Competitions Committee

Kathryn Jolly (Chair - from December 2019)

Maria Keys (Chair to December 2019)

Ken Young

Peter Owen

Phillip Goodwin

Vicky Lee (to December 2019)

Nat Allsop

Nick Gissing

Peter Marcato

Country Advisory Group

Simon Meadows (Chair)

Kim Tobin

Robin Lowe

Donna Schoenmaekers

Malcolm Thiel

Matti Clements (to 16 October 2019)

Tribunal Panel

Dom Alberico	Daryl Carter
Jenny Cox	Sam Cusumano
lan Eddington	Steve Ivcovici
Jonathon Manning	Peter Nicholas
Robert Peers	Hayden Rees
lan Thomas	Jill Towers
Ben O'Brien	Carlin Grant
Anthony Albore	Nadine Ruddock
Delyth Samuels	Dirisi Sirimanne
Kerry Harrison	Claire Alexander

FINANCIAL REPORT

Victorian Tennis Association Inc. ABN 29 757 304 158 Trading as Tennis Victoria Financial Report for the Year Ended 30 June 2020

BOARD OF MANAGEMENT REPORT

Your Board of Management (Board) members submit the financial report of the Victorian Tennis Association Inc. for the financial year ended 30 June 2020.

BOARD MEMBERS

The names of members throughout the year and at the date of this report are:

Emma Sherry (President) Mark Da Silva (Vice President to 25 November 2019)

Phil Crouch (Treasurer) Anna Speedie (Vice President from 11 December 2019)

Maria Keys (to 2 October 2019) Peter Owen (to 8 August 2020)

Matti Clements Simon Meadows

Kathryn Jolly Caryle Demarte (from 2 October 2019)

Jacqueline Pirone (from 11 December 2019)

PRINCIPAL ACTIVITIES

The principal activities of the Association during the financial year were the promotion and development of the game of tennis in Victoria. These activities were conducted under the registered trading name of Tennis Victoria.

SIGNIFICANT CHANGES

No significant change in the nature of these activities occurred during the year.

GOING CONCERN

As noted in Note 18, the Association is economically dependent upon Tennis Australia and receives grant funding that forms an integral part of the funding required for the Association to achieve its short and long term objectives. As part of the directors' consideration of the appropriateness of adopting the going concern basis in preparing the financial statements, a range of scenarios have been reviewed. The assumptions modelled are based on the estimated potential impact of COVID-19 restrictions and regulations, along with our proposed responses over the course of the next 12 months. These include a range of estimated impacts primarily based on length of time, the various levels of restrictions in place and the severity of the consequent impact of those restrictions on Tennis Victoria. In response, the Association has introduced cost control measures and other actions to preserve the cash position of the Association going forward. In the unlikely event that grant funding from Tennis Australia Limited should cease, or be reduced, it is the view of the officers that the Association would still be able to continue meeting the above objectives, albeit to a lesser extent.

The Directors have concluded that it is appropriate that these financial statements are prepared on a going concern basis, taking regard of the above and while acknowledging the uncertainties around forecasting financials in the COVID-19 environment. The Directors acknowledge that such uncertainties do not represent material uncertainties related to going concern.

OPERATING RESULT

The operating result for the year ended 30 June 2020 was a surplus of \$581,503 (2019: \$196,723).

In December 2019, COVID-19 emerged and has subsequently spread worldwide. The World Health Organisation has declared COVID-19 a pandemic resulting in federal, state and local governments mandating various restrictions, including travel restrictions, restrictions on public gatherings, stay at home orders and advisories and quarantining of people who may have been exposed to the virus.

COVID-19 affected Tennis Victoria's business in the fourth quarter of the financial year. The Board took several steps to reduce risk, protect our financial position and balance sheet, and maintain financial liquidity and flexibility. Measures included reducing operating expenses, accessing various sources of government support and obtaining relief from our lease obligations for our offices.

The steps taken by the Board to protect Tennis Victoria's financial position led to the surplus position of \$581,503. As part of the Board's planning for the future, it has approved a deficit budget for 2020-21, with the intention that the 2019-20 surplus is effectively utilised in 2020-21. This will allow Tennis Victoria to maintain its operational capacity, without a material impact to the balance sheet from the levels at the commencement of 2019-20.

Signed in accordance with a resolution of the Members of the Board.

Emma Sherry President

Date: 25th September 2020

STATEMENT OF PROFIT OR LOSS AND OTHER COMPREHENSIVE INCOME **FOR THE YEAR ENDED 30 JUNE 2020**

No	te 2020	2019* •
Revenue	•	*
Membership & affiliation fees	992.722	985.871
Government grants	715,950	455,999
Tennis Australia grants	4,565,760	4,309,779
Sponsorships	127,384	134,333
Technical services fees	-	5,000
Athlete development fees	11,864	12,136
Competitions and tournaments entry fees	195,024	242,911
Other income	147,857	23,651
Total Revenue 2	6,756,561	6,169,680
Expenses		
Participation		
Services to affiliates	-	4,337
Grants to affiliates	37,036	185,412
Programs	331,487	537,322
	368,523	727,070
Tennis Operations		
Competitions and events	296,353	326,183
Player development	50,764	107,628
	347,117	433,810
Corporate Services		
Employee benefits	4,411,098	3,869,172
Communications	169,625	234,758
Depreciation & amortisation	146,130	25,749
Administration	579,295	886,180
	5,306,148	5,015,859
Total Expenses	6,021,788	6,176,740

54 | Tennis Victoria Annual Report 2019-20

Total Comprehensive Income Attributable to Members		581,503	196,723
Other Comprehensive Income		-	-
Other Comprehensive Income Items which will be reclassified subsequently to profit or loss when specific conditions are met			
Surplus from operations	2	581,503	196,723
Net finance (costs) / income	3	(153,270)	203,785
Finance costs		(255,370)	(21,034)
Finance income		102,100	224,819

*The Association initially applied AASB 16 Leases at 1 July 2019. Under the transition method chosen, comparative information has not been restated.

The statement of profit or loss and other comprehensive income is to be read in conjunction with the notes of the financial statements.

STATEMENT OF FINANCIAL POSITION AS AT 30 JUNE 2020

	Note	2020	2019*
Assets		*	₽
Current Assets			
Cash and cash equivalents	6	1,436,188	995,276
Trade and other receivables	7	98,555	76,102
Other current assets	8	149,114	49,076
Total Current Assets		1,683,857	1,120,454
Non-Current Assets			
Financial assets	9	2,301,729	2,427,767
Plant and equipment	10	44,086	53,322
Right-of-use assets	11	1,028,970	-
Total Non-Current Assets		3,374,785	2,481,089
Total Assets		5,058,642	3,601,543

Liabilities			
Current Liabilities			
Trade and other payables	12	605,024	651,648
Employee benefits payable	13	358,410	387,762
Lease liabilities	14	40,433	-
Total Current Liabilities		1,003,866	1,039,410
Non-Current Liabilities			
Employee benefits payable	13	31,347	61,038
Lease liabilities	14	940,829	-
Total Non-Current Liabilities		972,176	61,038
Total Liabilities		1,976,044	1,100,448
Net Assets		3,082,598	2,501,095
Members' Funds			
Capital surplus reserve		1,394,725	1,394,725
Accumulated surplus		1,687,873	1,106,370
Total Members' Funds		3,082,598	2,501,095

*The Association initially applied AASB 16 Leases at 1 July 2019. Under the transition method chosen, comparative information has not been restated.

The statement of financial position is to be read in conjunction with the notes to the financial statements.

STATEMENT OF CHANGES IN EQUITY FOR THE YEAR ENDED 30 JUNE 2020

	Accumulated Surplus \$		Capital Surplus Reserves ¹ \$	Total \$
Balance at 30 June 2018	797,390	112,257	1,394,725	2,304,372
Surplus attributable to members	196,723	-	-	196,723
Transfers to and from reserves	112,257	(112,257)	-	-
Revaluation increment	-	-	-	-
Balance at 30 June 2019	1,106,370	-	1,394,725	2,501,095
Surplus attributable to members	581,503	-	-	581,503
Transfers to and from reserves	-	-	-	-
Revaluation increment	-	-	-	-
Balance at 30 June 2020	1,687,873	-	1,394,725	3,082,598

¹The capital surplus reserve contains funds that are for the general use of the organisation if required.

The statement of changes in equity is to be read in conjunction with the notes to the financial statements.

STATEMENT OF CASH FLOWS FOR THE YEAR ENDED 30 JUNE 2020

Note	2020 \$	2019 \$
Cash flows from operating activities		
Receipts from affiliates	1,091,994	1,084,458
Operating grants receipts	5,809,881	5,242,356
Other receipts	317,994	420,246
Payments to suppliers and employees	(6,698,470)	(6,514,098)
Interest received	13,467	25,203
Net cash provided by operating activities	534,866	258,166

Cash flows from investing activities			
Term deposits redeemed		-	275,000
Dividends & distributions received		88,633	124,657
Payments for investment management		(13,035)	(21,034)
Purchase of investments		(265,685)	(953,070)
Proceeds from disposal of investments		190,087	849,447
Purchase of equipment		(17,745)	(26,732)
Net cash (used in) / from investing activities		(17,745)	248,268
Cash flows from financing activities			
Lease payments (principal and interest)		(76,207)	-
Net cash (used in) / provided by financing activities		(76,207)	-
Net increase in cash held		440,912	506,433
Cash at beginning of year		995,276	488,843
Cash at end of year	6	1,436,188	995,276

The statement of cash flows is to be read in conjunction with the notes to the financial statements.

NOTES TO THE FINANCIAL STATEMENTS FOR THE YEAR ENDED 30 JUNE 2020

The financial statements cover Victorian Tennis Association Inc. ('Association') as an individual entity. Victorian Tennis Association Inc. is an association incorporated in Victoria and operating pursuant to the Associations Incorporation Reform Act 2012.

The registered office of the Association and principal place of business is:

AAMI Park Olympic Boulevard Melbourne, Victoria, 3000

The Association is a not for profit entity and the principal activities of the Association during the course of the financial year were the promotion and development of the game of tennis in Victoria.

NOTE 1 SUMMARY OF SIGNIFICANT ACCOUNTING POLICIES **Basis of Preparation**

These general purpose financial statements have been prepared in accordance with the requirements of the Associations Incorporation Reform Act 2012, Australian Accounting Standards - Reduced Disclosure Requirements, Accounting Interpretations and other authoritative pronouncements of the Australian Accounting Standards Board. For the purposes of preparing the financial statements, the Association is a not for profit entity. The financial statements were authorised for issue by the Board on 23 September 2020.

Australian Accounting Standards set out accounting policies that the AASB has concluded would result in financial statements containing relevant and reliable information about transactions, events and conditions to which they apply. Compliance with Australian Accounting Standards ensures that the financial statements and notes also comply with International Financial Reporting Standards. Material accounting policies adopted in the preparation of these financial statements are presented below and have been consistently applied unless otherwise stated.

This is the first set of the annual financial statements in which AASB 15 Revenue from Contracts with Customers, AASB 1058 Income of Not-for-Profit Entities, and AASB 16 Leases has been applied. The Association initially applied AASB 16 as at 1 July 2019 in accordance with the modified retrospective approach. Under this approach, comparative information is not restated and the cumulative effect of initially applying AASB 16 is recognised in retained earnings as at the date of initial application. Detailed disclosures in relation to the application of AASB 16 are provided in Notes 1(d). 11 and 13 to these financial statements.

The financial statements have been prepared on an accruals basis and are based on historical costs, modified, where applicable, by the measurement at fair value of selected non-current assets, financial assets and financial liabilities. The financial statements have been prepared in Australian dollars which is the Association's functional and presentation currency. All values are rounded to the nearest dollar.

Accounting Policies

a. Income Tax

The Association is exempt from income tax.

b. Property, Plant and Equipment

Each class of property, plant and equipment is carried at cost or fair value as indicated less, where applicable, any accumulated depreciation and impairment losses.

c. Plant and Equipment

Plant and equipment is measured on the cost basis and is therefore carried at cost less accumulated depreciation and any accumulated impairment losses. In the event the carrying amount of plant and equipment is greater than its estimated recoverable amount, the carrying amount is written down immediately to its estimated recoverable amount. A formal assessment of recoverable amount is made when impairment indicators are present (refer to Note 1(f) for details of impairment).

Depreciation

The depreciable amount of all fixed assets, including

buildings and capitalised lease assets, is depreciated on a straight-line basis over the asset's useful life commencing from the time the asset is held ready for use. The depreciation rates used for each class of depreciable assets are:

Class of Fixed Asset	Depreciation Rate
Office equipment	15-50%
Furniture and fittings	7-21%
Technical and tournament equipment	30-50%

The assets' residual values and useful lives are reviewed and adjusted, if appropriate, at the end of each reporting period.

Gains and losses on disposals are determined by comparing proceeds with the carrying amount. These gains and losses are included in the Statement of Profit or Loss and Other Comprehensive Income. When revalued assets are sold, amounts included in the revaluation relating to that asset are transferred to retained earnings.

d. Leases

The Association has applied AASB 16 using the modified retrospective approach and therefore the comparative information has not been restated and continues to be reported under AASB 117 and AASB Interpretation 4.

Policy applicable from 1 July 2019

At inception of a contract, the Association assesses whether a contract is, or contains, a lease. A contract is, or contains, a lease if the contract conveys the right to control the use of an identified asset for a period of time in exchange for consideration. To assess whether a contract conveys the right to control the use of an identified asset, the Association uses the definition of a lease in AASB 16

This policy is applied to contracts entered into, on or after 1 July 2019.

(i) As a lessee Initial recognition and measurement At commencement or on modification of a contract that contains a lease component. the Association allocates the consideration in the contract to each lease component on the basis of its relative standalone prices. However, for the leases of property the Association has elected not to separate non-lease components and account for the lease and non-lease components as a single lease component.

The Association recognises a right-ofuse asset and a lease liability at the lease commencement date. The right-of-use asset is initially measured at cost, which comprises the initial amount of the lease liability adjusted for any lease payments made at or before the commencement date, plus any initial direct costs incurred and an estimate of costs to dismantle and remove the underlying asset or to restore the underlying asset or the site on which it is located, less any lease incentives received.

The right-of-use asset is subsequently depreciated using the straight-line method from the commencement date to the end of the lease term, unless the lease transfers ownership of the underlying asset to the Association by the end of the lease term or the cost of the right-of-use asset reflects that the Association will exercise a purchase option. In that case the right-of-use asset will be depreciated over the useful life of the underlying asset, which is determined on the same basis as those of property and equipment. In addition, the right-of-use asset is periodically reduced by impairment losses, if any, and adjusted for certain re-measurements of the lease liability.

The lease liability is initially measured at the present value of the lease payments that are not paid at the commencement date, discounted using the interest rate implicit in the lease or, if that rate cannot be readily determined, the Association's incremental borrowing rate.

Generally, the Association uses its incremental borrowing rate as the discount rate.

The Association determines its incremental borrowing rate by obtaining interest rates from various external financing sources and makes certain adjustments to reflect the terms of the lease and type of the asset leased.

Lease payments included in the measurement of the lease liability comprise the following:

- fixed payments, including in-substance fixed payment
- variable lease payments that depend on an index or a rate, initially measured using the index or rate as at the commencement
- amounts expected to be payable under a residual value guarantee; and
- the exercise price under a purchase option that the Association is reasonably certain to exercise, lease payments in an optional renewal period if the Association is reasonably certain to exercise an extension option, and penalties for early termination of a lease unless the Association is reasonably certain not to terminate early.

The lease liability is measured at amortised cost using the effective interest method. It is remeasured when there is a change in future lease payments arising from a change in an index or rate, if there is a change in the Association's estimate of the amount expected to be payable under a residual value guarantee, if the Association changes its assessment of whether it will exercise a purchase, extension or termination option or if there is a revised in substance fixed lease payment.

When the lease liability is remeasured in this way, a corresponding adjustment is made to the carrying amount of the right-of-use asset, or is recorded in profit or loss if the carrying amount of the right-of-use asset has been reduced to zero. The Association presents rightof-use assets that do not meet the definition of investment property in property, plant and equipment and lease liabilities in loans and borrowings in the statement of financial position.

Short-term leases and leases of low-value assets

The Association has elected not to recognise right-of-use assets and lease liabilities for leases of low-value assets and short-term leases, including IT equipment. The Association recognises the lease payments associated with these leases as an expense on a straight-line basis over the lease term.

At inception or on modification of a contract that contains a lease component, the Association allocates the consideration in the contract to each lease component on the basis of their relative stand-alone prices.

(ii) Practical expedient for COVID-19 rent concessions

During the reporting period, Melbourne and Olympic Parks waived 100% of the rental fee of the Association for the period 1 January 2020 to 31 December 2020. AASB 16 provides a practical expedient for rent concessions that meet specified criteria. The rent concession arrangements provided to the Association met the necessary criteria. As a consequence of applying the practical expedient to these concessions, the Association recognised a gain of \$131,345 as Other Income in the profit or loss for the reporting period.

Policy applicable before 1 July 2019 Operating lease payments

This policy is applied to contracts entered into before 1 July 2019.

Payments made under operating leases are recognised in profit or loss on a straight-line basis over the term of the lease. Lease incentives received are recognised as an integral part of the total lease expense, over the term of the lease.

e. Financial Instruments

Initial recognition and measurement

Trade receivables issued are initially recognised when they originated. All other financial assets and financial liabilities are initially recognised when the Association becomes a party to the contractual provisions of the instrument.

A financial asset (unless it is a trade receivable without a significant financing component) or financial liability is initially measured at fair value plus, for an item not at fair value through profit & loss, transaction costs that are directly attributable to its acquisition or issue. A trade receivable without a significant financing component is initially measured at the transaction price.

Classification and subsequent measurement

On initial recognition, the Association classifies its financial assets into the following categories, instruments measured at:

- amortised cost:
- fair value through profit or loss FVTPL; and
- fair value through other comprehensive income - equity instrument (FVOCI - equity).

Financial assets are not reclassified subsequent to their initial recognition unless the Association changes its business model for managing financial assets, in which case all affected financial assets are reclassified on the first day of the first reporting period following the change in the business model.

A financial asset is measured at amortised cost if it meets both of the following conditions and is not designated as at FVTPL:

it is held within a business model whose

objective is to hold assets to collect contractual cash flows: and

 its contractual terms give rise on specified dates to cash flows that are solely payments of principal and interest on the principal amount outstanding.

A debt investment is measured at FVOCI if it meets both of the following conditions and is not designated as at FVTPL:

- it is held within a business model whose objective is achieved by both collecting contractual cash flows and selling financial assets: and
- its contractual terms give rise on specified dates to cash flows that are solely payments of principal and interest on the principal amount outstanding.

On initial recognition of an equity investment that is not held for trading, the Association may irrevocably elect to present subsequent changes in the investment's fair value in OCI. This election is made on an investment-by-investment basis. The Association doesn't hold equity instruments - fair value through other comprehensive income.

All financial assets not classified as measured at amortised cost or FVOCI are measured at FVTPL. This includes all derivative financial assets. On initial recognition, the Association may irrevocably designate a financial asset that otherwise meets the requirements to be measured at amortised cost or at FVOCI as at FVTPL if doing so eliminates or significantly reduces an accounting mismatch that would otherwise arise.

Financial assets - Business model assessment

The Association makes an assessment of the objective of the business model in which a financial asset is held at a portfolio level because this best reflects the way the business is managed and information is provided to management. Due to the nature of activities of Association the main business model within the Association is to hold assets to collect contractual cash flows.

Transfers of financial assets to third parties in transactions that do not qualify for derecognition are not considered sales for this purpose, consistent with the Association's continuing recognition of the assets.

Financial assets that are held for trading or are managed and whose performance is evaluated on a fair value basis are measured at FVTPI

Financial assets - Assessment whether contractual cash flows are solely payments of principal and interest.

For the purposes of this assessment, 'principal' is defined as the fair value of the financial asset on initial recognition. 'Interest' is defined as consideration for the time value of money and for the credit risk associated with the principal amount outstanding during a particular period of time and for other basic lending risks and costs (e.g. liquidity risk and administrative costs), as well as a profit margin.

In assessing whether the contractual cash flows are solely payments of principal and interest, the Association considers the contractual terms of the financial asset. This includes assessing whether the financial asset contains a contractual term that could change the timing or amount of contractual cash flows such that it would not meet this condition.

A prepayment feature is consistent with the solely payments of principal and interest criterion if the prepayment amount represents unpaid amounts of principal and interest on the principal amount outstanding, which may include reasonable additional compensation for early termination of the contract.

Financial assets - Subsequent measurement and gains and losses

Financial assets at FVTPL

These assets are subsequently measured at fair value. Net gains and losses, including any interest or dividend income, are recognised in profit or loss.

Financial assets at amortised cost

These assets are subsequently measured at amortised cost using the effective interest method. The amortised

cost is reduced by impairment losses. Interest income. foreign exchange gains and losses and impairment are recognised in profit or loss. Any gain or loss on derecognition is recognised in profit or loss.

Impairment of Assets

Financial assets (including receivables)

AASB 9's impairment requirements use more forwardlooking information to recognise expected credit losses - the 'expected credit losses (ECL) model'. Instruments within the scope of the new requirements include loans and other debt-type financial assets measured at amortised cost.

The Association makes use of a simplified approach in accounting for trade and other receivables and records the loss allowance at the amount equal to the expected lifetime credit losses. In using this practical expedient. the Association uses its historical experience, external indicators and forward-looking information to calculate the expected credit losses using a provision matrix.

Non-financial assets

At the end of each reporting period, the Association assesses whether there is any indication that an asset may be impaired. The assessment will consider both external and internal sources of information. If such an indication exists. an impairment test is carried out on the asset by comparing the recoverable amount of that asset, being the higher of the asset's fair value less costs to sell and its value-in-use, to the asset's carrying amount. Any excess of the asset's carrying amount over its recoverable amount is immediately recognised in profit or loss. Where it is not possible to estimate the recoverable amount of an individual asset, the Association estimates the recoverable amount of the cashgenerating unit to which the asset belongs.

g. Employee Benefits

Provision is made for the Association's liability for employee benefits arising from services rendered by employees to the end of the reporting period. Employee benefits that are expected to be settled within one year have been measured at the amounts expected to be paid when the liability is settled.

h. Cash and Cash Equivalents

Cash and cash equivalents include cash on hand, deposits held at-call with banks and other financial institutions, and other short-term, highly liquid investments with original maturities of three months or less.

i. Revenue and Other Income Revenue and other income policy after 1 July 2019. Revenue recognition policy for revenue from contracts with customers (AASB 15)

AASB 15 requires revenue to be recognised when control of a promised good or service is passed to the customer at an amount which reflects the expected consideration. The customer for these contracts is the fund provider.

Revenue is recognised by applying a five-step model as follows:

- 1) Identify the contract with the customer
- 2) Identify the performance obligations
- 3) Determine the transaction price
- 4) Allocate the transaction price
- 5) Recognise revenue

the agreement.

Generally, the timing of the payment for sale of goods and rendering of services corresponds closely to the timing of satisfaction of the performance obligations, however where there is a difference, it will result in the recognition of a receivable, contract asset or contract liability.

None of the revenue streams of the Association have any significant financing terms as there is less than 12 months between receipt of funds and satisfaction of performance obligations. Costs are recognised on an accrual basis.

Grant income from Government and Tennis Australia Grant income arising from an agreement which contains enforceable and sufficiently specific performance obligations is recognised when control of each performance obligations is satisfied. This is generally the case for the monies from the Government and the performance obligations are varied based on

Within grant agreements there may be some performance obligations where control transfers at a point in time and others which have continuous transfer of control over the life of the contract.

Where control is transferred over time, generally the revenue is recognised based on either cost or time incurred which best reflects the transfer of control.

Affiliation fees

Revenue from affiliation fees is recognised in the profit or loss in proportion to the stage of completion of the transaction at the reporting date. The stage of completion is assessed by reference to the period to which membership relates.

Revenue recognition policy for revenue streams which are either not enforceable or do not have sufficiently specific performance obligations (AASB 1058)

Grant income

Assets arising from grants in the scope of AASB 1058 are recognised at their fair value when the asset is received. These assets are generally cash but may be property which has been donated or sold to the Association at significantly below its fair value.

Once the asset has been recognised, the Association recognises any related liability amounts. Once the assets and liabilities have been recognised then income is recognised for any difference between the recorded asset and liability.

Significant estimates and judgements relating to revenue

For many of the grant agreements received, the determination of whether the contract includes sufficiently specific performance obligations was a significant judgement involving discussions with several parties at the Association, review of the proposal documents prepared during the grant application phase and consideration of the terms and conditions.

Grants received by the Association have been accounted for under both AASB 15 and AASB 1058 depending on the terms and conditions and decisions made.

If this determination was changed then the revenue recognition pattern would be different from that recognised in this financial report.

Revenue and other income policy prior to 1 July 2019

Revenue is recognised when the right to receive it is established, except in the instance of grants linked to a specific commitment to expend funds in a future period. Interest and Investment revenue is recognised on a proportional basis taking into account the interest rates applicable to the financial assets. All revenue is stated net of the amount of goods and services tax.

Reciprocal grants

Grants received on the condition that specified services should be delivered or conditions fulfilled are considered reciprocal. Such grants are initially recognised as a liability and revenue recognised as services are performed or conditions fulfilled.

Non-reciprocal grants

Where a grant is received where there is no performance obligation or return obligation, revenue is recognised when the grant is received or receivable.

Goods and Services Tax (GST)

Revenue, expenses and assets are recognised net of the amount of GST, except where the amount of GST incurred is not recoverable from the Australian Taxation Office (ATO). Receivables and payables are stated inclusive of the amount of GST receivable or payable. The net amount of GST recoverable from, or payable to, the ATO is included with other receivables or payables in the statement of financial position. Cash flows are presented on a gross basis. The GST components of cash flows arising from investing or financing activities, which are recoverable from or payable to the ATO, are presented as operating cash flows included in receipts from customers or payments to suppliers.

k. Changes in Significant Accounting Policies

The Association initially applied the below standards from 1 July 2019. A number of other new standards are also effective from 1 July 2019 but they do not have a material effect on the Association's financial statements.

AASB 16 Leases

The Association has applied AASB 16 Leases from 1 July 2019 using the modified retrospective approach, under which the cumulative effect of initial application is recognised in retained earnings at 1 July 2019. Accordingly, the comparative information presented for the year ended 30 June 2019 is not restated - i.e. it is presented, as previously reported under AASB 117 and related interpretations. The details of the changes in accounting policies are disclosed below. Additionally, the disclosure requirements in AASB 16 have not generally been applied to comparative information.

(i) Definition of a lease

At inception of a contract, the Association assesses whether a contract is, or contains, a lease. A contract is, or contains, a lease if the contract conveys the right to control the use of an identified asset for a period of time in exchange for consideration.

(ii) As a lessee

As a lessee, the Association leases a few assets mainly consisting of property and equipment. The Association previously classified leases as operating or finance leases based on its assessment of whether the lease transferred significantly all of the risks and rewards incidental to ownership of the underlying asset to the Association. Under AASB 16, the Association recognises right-of-use assets and lease liabilities for these leases - i.e. these leases are on-balance sheet.

The right-of-use asset is subsequently depreciated using the straight-line method from the commencement date to the end of the lease term, unless the lease transfers ownership of the underlying asset to the Association by the end of the lease term or the cost of the right-of-use asset reflects that the Association will exercise a purchase option.

The lease liability is initially measured at the present value of the lease payments that are not paid at the commencement date, discounted using the Association's incremental borrowing rate.

(iii) Leases classified as operating leases under **AASB 117**

Previously, the Association classified property leases as operating leases under AASB 117. On transition, for these leases, lease liabilities were measured at the present value of the remaining lease payments, discounted at the Association's incremental borrowing rate as at 1 July 2019.

The Association used a number of practical expedients when applying AASB 16 to leases previously classified as operating leases under AASB 117. In particular, the Association:

- did not recognise right-of-use assets and liabilities for leases for which the lease term ends within 12 months of the date of initial application; and
- did not recognise right-of-use assets and liabilities for leases of low value assets.

The Association recognises the lease payments associated with these leases as an expense on a straight-line basis over the lease term.

On transition to AASB 16, the Association recognised right-of-use assets and liabilities in respect to all leases to which it was a lessee, that had commenced as at that date, and that did not meet the necessary criteria to be classified as short-term or low value leases. The impact on transition is summarised below.

When measuring lease liabilities for leases that were classified as operating leases, the Association discounted lease payments using its incremental borrowing rate at 1 July 2019.

On transition to AASB 16 on 1 July 2019, the Association recognised right-of-use assets of \$1.123.095 and lease liabilities of \$1.123.095. There was no impact to opening retained earnings.

	1 July 2019
Right-of-use assets	1,123,095
Lease liabilities	1,123,095

(iv) Impact on financial statements

When measuring lease liabilities for leases that were classified as operating leases, the Association discounted lease payments using its incremental borrowing rate of 4% at 1 July 2019.

The impact of AASB 16 on the Association's profit or loss for the period is disclosed in Note 11 to these financial statements.

	1 July 2019
Operating lease commitments at 30 June 2019 as disclosed under AASB 117 in the Association's financial statements	599,667
Plus: cash flow implications of reassessment of lease term	626,225
	1,225,892
Discounted using the incremental borrowing rate at 1 July 2019	1,123,095
Finance lease liabilities recognised at 30 June 2019	
- Recognition exemption for leases of low-value assets	-
- Recognition exemption for leases with less than 12 months of lease term at transition	-
Lease liabilities recognised at 1 July 2019	1,123,095
Current lease liabilities	91,803
Non-current lease liabilities	1,031,292
Total lease liabilities at 1 July 2019	1,123,095

AASB 15 Revenue from Contracts with Customers

The Association has adopted AASB 15 from 1 July 2019. The standard provides a single comprehensive model for revenue recognition. The core principle of the standard is that the Association shall recognise revenue to depict the transfer of promised goods or services to customers at an amount that reflects the consideration to which the entity expects to be entitled in exchange for those goods or services. The standard introduced a new contract-based revenue recognition model with a measurement approach that is based on an allocation of the transaction price.

AASB 1058 Income of Not-for-Profit Entities

The Association has adopted AASB 1058 from 1 July 2019.

The standard replaces AASB 1004 'Contributions' in respect to income recognition requirements for not-for-profit entities. The timing of income recognition under AASB 1058 is dependent upon whether the transaction gives rise to a liability or other performance obligation at the time of receipt. Income under the standard is recognised where: an asset is received in a transaction, such as by way of grant, or donation: there has either been no consideration transferred. or the consideration paid is significantly less than the asset's fair value; and where the intention is to principally enable the entity to further its objectives. For transfers of financial assets to the entity which enable it to acquire or construct a recognisable non-financial asset, the entity must recognise a liability amounting to the excess of the fair value of the transfer received over any related amounts recognised. Related amounts recognised may relate to contributions by owners, AASB 15 revenue or contract liability recognised, lease liabilities in accordance with AASB 16, financial instruments in accordance with AASB 9, or provisions in accordance with AASB 137. The liability is brought to account as income over the period in which the entity satisfies its performance obligation. If the transaction does not enable the entity to acquire or construct a recognisable non-financial asset to be controlled by the entity, then any excess of the initial carrying amount of the recognised asset over the related amounts is recognised as income immediately. Where the fair value of volunteer services received can be measured, a private sector not-for-profit entity can elect to recognise the value of those services as an asset where asset recognition criteria are met or otherwise recognise the value as an expense.

Impact of adoption

AASB 15, AASB 16 and AASB 1058 were adopted using the modified retrospective approach and as such comparatives have not been restated. There was no impact on opening retained profits as at 1 July 2019.

I. Comparative Figures

When required by Accounting Standards, comparative figures have been adjusted to conform to changes in presentation for the current financial year.

m. Trade and Other Payables

Trade and other payables represent the liability outstanding at the end of the reporting period for goods and services received by the Association during the reporting period, which remain unpaid. The balance is recognised as a current liability with the amounts normally paid within 30 days of recognition of the liability.

n. Provisions

Provisions are recognised when the Association has a legal or constructive obligation, as a result of past events, for which it is probable that an outflow of economic benefits will result and that outflow can be reliably measured. Provisions recognised represent the best estimate of the amounts required to settle the obligation at the end of the reporting period.

o. Income Received in Advance

The liability for income received in advance represents the unutilised amounts of income received on the condition that specified services are delivered or conditions are fulfilled. The services are usually provided or the conditions usually fulfilled within 12 months of receipt of the funds. Where the amount received is in respect of services to be provided over a period that exceeds 12 months after the reporting date or the conditions will only be satisfied more than 12 months after the reporting date.

p. Key Estimates - Impairment

The Association assesses impairment at the end of each reporting period by evaluation of conditions and events specific to the Association that may be indicative of impairment triggers. Recoverable amounts of relevant assets are reassessed using value-in-use calculations which incorporate various key assumptions.

g. Key Judgments - Provision for Impairment of Receivables

Included in trade and other receivables at the end of the reporting period are debts the Board has deemed unlikely to be paid. In light of ongoing review and management of aged debts, no provision for impairment has been made at 30 June 2020 (2019: \$nil).

r. Application of new and revised Accounting Standards in Current and Future Periods

During the current year, Victorian Tennis Association Inc. adopted all of the new and revised Australian Accounting Standards and Interpretations applicable to its operations which became mandatory.

New accounting standards and interpretations not vet adopted

There are no standards or amendments that have been issued but not yet effective that are expected to have a significant impact on the Association.

The Association has not adopted, and currently does not anticipate adopting any standards prior to their effective dates.

NOTE 2 REVENUE AND SIGNIFICANT EXPENSES	2020	2019
Revenue from contracts with customers - AASB 15 Revenue from Contracts with Customers		
Membership & affiliation fees	992,722	985,871
Sponsorships	127,384	134,333
Technical services fees	-	5,000
Athlete development fees	11,864	12,136
Competitions and tournaments entry fees	195,024	242,911
Other income	147,857	23,651
	1,474,851	1,403,902
Revenue recognised under AASB 1058 Income of NFP Entities		
Government funding - operating		
- VicHealth Grant: Partnerships for Health Scheme	86,600	222,000
- Department of Health and Human Services	-	173,998
- Department of Jobs, Precincts & Regions	105,350	-
- Government COVID-19 support (JobKeeper & Cash Flow Boost)	514,000	-
Tennis Australia funding	4,565,760	4,309,779
	5,271,710	4,705,777
Revenue from continuing operations	6,746,561	6,109,679

The Association has initially applied AASB 15 and AASB 1058 from 1 July 2019. The implementation of AASB 15 and AASB 1058 did not have a significant impact on the timing and recognition of the Association's revenue and other income streams.

The following significant expense items are relevant in explaining the financial performance:

|--|

NOTE 3 NET FINANCE (COSTS)/INCOME	2020	2019
Interest received	13,467	25,203
Dividends & distributions received	88,633	124,657
Unrealised gain on investment	-	43,537
Capital surplus on disposal of assets	-	31,422
Finance income	102,100	224,819
Unrealised loss on investment	(185,034)	-
Capital (loss) on disposal of assets	(16,603)	-
Investment management fees	(13,035)	(21,034)
Interest on lease liabilities	(40,698)	-
Finance costs	(255,370)	(21,034)
Net Finance (costs)/income	(153,270)	203,785
NOTE 4 KEY MANAGEMENT PERSONNEL COMPENSATION	2020	2019

Key management personnel includes the CEO and Leadership Team. During the period, the Association instigated a restructure, which increased the key management personnel compensation for the period.

Short-term employee benefits Post-employment benefits

Total key management personnel compensation

NOTE 5 AUDITORS' REMUNERATION	2020	2019
Remuneration of the auditor of the Association for auditing or reviewing the financial report	11,000	10,500
Total auditors' remuneration	11,000	10,500

NOTE 6 CASH AND CASH EQUIVALENTS	2020	2019
Cash on hand	159	159
Operating account	686,648	146,440
Cash management account	690,000	790,000
Term deposit	59,381	58,677
Total cash and cash equivalents	1,436,188	995,276

969,937

1,039,550

69,613

815,537

68,357

883,984

NOTE 7 TRADE AND OTHER RECEIVABLES	2020	2019
Trade debtors	41,012	5,195
Other debtors	57,543	70,907
Total trade and other receivables	98,555	76,102

	Gross Amount	Past due and impaired	Past due	but not	impaired	Within initial trade terms
2020			1 - 30	31 - 60	> 61	
Trade debtors	41,012	-	11,000	11,000	11,225	7,787
Other receivables	57,543	-	-	-	-	57,543
Total	98,555	-	11,000	11,000	11,225	65,330
2019						
Trade debtors	5,195	-	468	470	665	3,592
Other receivables	70,907	-	-	-	-	70,907
Total	76,102	-	468	470	665	74,499

NOTE 8 OTHER CURRENT ASSETS	2020	2019
Accrued Income	135,126	950
Prepayments	13,988	48,126
Total other current assets	149,114	49,076

NOTE 9 OTHER CURRENT ASSETS	2020	2019
Cash account	46,148	74,563
Listed securities	453,049	484,007
Managed investments	1,802,532	1,869,197
Total financial assets	2,301,729	2,427,767

Fair value through profit or loss investments are quoted on the Australian Stock Exchange. Investment trusts are managed by third parties on behalf of the Association and other investors.

The trusts hold a variety of investments including cash, which generate a return based on income from those investments and changes in the market value of the investments.

The Association's investments in trusts can be redeemed on an at-call basis at the market value of the investment at the date of redemption less certain fees and charges.

NOTE 10 PLANT AND EQUIPMENT	2020	2019
Office equipment at cost	40,743	199,970
Accumulated depreciation	(21,440)	(178,399)
	19,303	21,571
Furniture and fittings at cost	232,196	326,724
Accumulated depreciation	(219,373)	(313,249)
	12,823	13,475
Technical & Tournament equipment at cost	22,813	80,274
Accumulated depreciation	(10,853)	(61,998)
	11,960	18,276
Total plant and equipment	44,086	53,322

Movements in the carrying amounts

Movements in the carrying amounts for each class of equipment between the beginning and end of the current financial

	Office Equipment	Furniture & Fittings	Technical Equipment	Total
Balance at the beginning of year	21,571	13,475	18,276	53,322
Additions	8,075	9,670	-	17,745
Disposals	-	-	-	-
Depreciation & amortisation expense	(10,343)	(10,322)	(6,316)	(26,981)
Carrying amount at the end of the year	19,303	12,823	11,960	44,086

NOTE 11 RIGHT-OF-USE ASSETS	2020	2019
Property	1,123,095	-
Additions to right-of-use assets	-	-
Amortisation charge for the year	(110,342)	-
	1,012,753	-
Equipment	-	-
Additions to right-of-use assets	36,651	-
Reassessments during the year	(11,630)	-
Amortisation charge for the year	(8,804)	-
	16,217	-
Total right-of-use assets	1,028,970	

The Association leases a property and a photocopier. The property lease, Melbourne Rectangular Stadium, runs until 2029 and has no further extension options. The printer lease operates until 2021 and has no extension options.

2020 - LEASES UNDER AASB 16	Property	Equipment
Interest on lease liabilities	40,093	605
	40,093	605
2019 - LEASES UNDER AASB 17		2019
Lease expense		154,623

NOTE 12 TRADE AND OTHER PAYABLES	2020	2019
Trade creditors and accruals	436,760	578,314
Income received in advance	168,264	73,334
	605,024	651,648

NOTE 13 EMPLOYEE BENEFITS PAYABLE

Accrued annual and long service leave payable within 12 months

	2020	2019
Opening balance	387,762	395,620
Used/Paid	(396,447)	(335,262)
Accrued	367,096	327,403
Closing balance	358,410	387,762
Accrued long service leave payable later than 12 months		
Opening balance	61,038	79,342
Used/Paid	-	-
Accrued	(29,691)	(18,305)
Closing balance	31,347	61,038

NOTE 14 LEASE LIABILITIES	2020	2019
Current		
Property	29,031	-
Equipment	11,402	-
	40,433	-
Non-current		
Property	935,945	-
Equipment	4,884	-
	940,829	-
Total lease liabilities	981,262	-

NOTE 15 RELATED PARTY TRANSACTIONS

Tennis Victoria is a Member Association of Tennis Australia (TA) and receives shared services benefits from TA. These benefits include accounting, human resources, legal and information technology resources. These services were provided for \$ NIL consideration.

The Board Members do not receive any remuneration for their activities as Board Members other than reimbursement of expenses incurred in the performance of their duties as Board Members.

Peter Owen is a co-owner of Tiebreak Enterprises Pty Ltd, which manages Elsternwick Park Tennis Centre. The following transactions between Tennis Victoria and Elsternwick Park Tennis Centre occurred during the financial year:

- Services purchased from the entity controlled by the related party: nil.
- Services sold to the entity controlled by the related party: \$1,518 affiliation fees.

Phil Crouch is a Director of CC Camberwell Pty Ltd trading as Chargrill Charlies Camberwell. The following transactions between Tennis Victoria and Chargrill Charlies Camberwell occurred during the financial year:

- Goods purchased from the entity controlled by the related party: \$254 worth of catering for Board and Audit & Risk Committee meetings.
- Goods sold to the entity controlled by the related party: nil.

NOTE 16 FINANCIAL RISK MANAGEMENT

The Association's financial instruments consist mainly of deposits with banks, short-term investments, accounts receivable and payable. The Association does not have any derivative instruments at 30 June 2020. The main risks the Association is exposed to through its financial instruments are liquidity risk and credit risk.

Liquidity risk

The Association manages liquidity risk by monitoring forecast cash flows.

Credit Risk

The maximum exposure to credit risk, excluding the value of any collateral or other security, at balance date to recognised financial assets, is the carrying amount, net of any provisions for impairment of those assets, as disclosed in the Statement of Financial Position and notes to the financial statements. The Association does not have any material credit risk exposure to any single receivable or group of receivables under financial instruments entered into by the Association.

NOTE 17 CONTINGENT LIABILITIES	2020	2019
Contract Performance Guarantee	59,381	58,677

The amount is in regard to the Association's lease agreement to Melbourne & Olympic Parks Trust.

NOTE 18 ECONOMIC DEPENDENCY

The Association, being an associate member of Tennis Australia Limited, receives grant funding from Tennis Australia Limited that forms an integral part of the funding required for the Association to achieve its short and long term objectives.

In the unlikely event that grant funding from Tennis Australia Limited should cease, or be reduced, it is the view of the officers that the Association would still be able to continue meeting the above objectives, albeit to a lesser extent.

NOTE 19 SUBSEQUENT EVENTS

In the interval between the end of the financial year and the date of this report there have been no events, items or

transactions of material or unusual nature likely, in the opinion of the Directors of the Association, to significantly affect the operations of the Association, the results of those operations, or the state of the affairs of the Association in future financial years.

STATEMENT BY MEMBERS OF THE BOARD

In the opinion of the Board Members of Victorian Tennis Association Inc, the financial report:

- (a) the financial statements and notes set out on pages 53 to 79, are in accordance with the Associations Incorporation Reform Act 2012, including:
 - (i) fair presentation of the financial position of the Association as at 30 June 2020 and of their performance, for the financial year ended on that date; and
 - (ii) complying with Australian Accounting Standards and the Associations Incorporation Reform Act 2012.
- (b) there are reasonable grounds to believe that the Association will be able to pay its debts as and when they become due and payable.

This statement is made in accordance with a resolution of the Board and is signed for and on behalf of the Board by:

Emma Sherry President Date: 25th September 2020

Phil Crouch

Treasurer Date: 25th September 2020



Independent Auditor's Report

To the Members of Victorian Tennis Association Incorporated

Report on the Audit of the Financial Report

Opinion

We have audited the financial report of Victorian Tennis Association Incorporated (the Association), which comprises the statement of financial position as at 30 June 2020, the statement of profit or loss and other comprehensive income, statement of changes in equity and statement of cash flows for the year then ended, and notes to the financial statements, including a summary of significant accounting policies, and the declaration by those charged with governance.

In our opinion, the accompanying financial report presents fairly, in all material respects, (or gives a true and fair view of) the financial position of the Association as at 30 June 2020, and (of) its financial performance and its cash flows for the year then ended in accordance with Australian Accounting Standards.

Basis for opinion

We conducted our audit in accordance with Australian Auditing Standards. Our responsibilities under those standards are further described in the Auditor's Responsibilities for the Audit of the Financial Report section of our report. We are independent of the Association in accordance with the ethical requirements of the Accounting Professional & Ethical Standards Board's APES 110 Code of Ethics for Professional Accountants (including Independence Standards) (the Code) that are relevant to our audit of the financial report in Australia. We have also fulfilled our other ethical responsibilities in accordance with the Code.

We believe that the audit evidence we have obtained is sufficient and appropriate to provide a basis for our opinion.

Emphasis of Matter - Potential Impact of COVID-19

We draw attention to the current impact on the financial markets as a result of the COVID-19 pundernic, and note the potential negative impact of this uncertainty on the Association's future financial reporting, including but not limited to the market value of assets and the potential impact business operations due to movement restrictions in Victoria. Our Audit opinion of these 2020 Financial Statements is, however, not qualified in respect to this matter.

Other information

Those charged with governance are responsible for the other information. The other information comprises the information included in the Association's annual report for the year ended 30 June 2020 but does not include the financial report and our auditor's report thereon.

Our opinion on the financial report does not cover the other information and accordingly we do not express any form of assurance conclusion thereon.

In connection with our audit of the financial report, our responsibility is to read the other information and, in doing so, consider whether the other information is materially inconsistent with the financial report or our knowledge obtained in the audit or otherwise appears to be materially inisstated. If, based on the work we have performed, we conclude that there is a material misstatement of this other information we are required to report that fact. We have nothing to report in this regard.

Responsibilities of Management and Those Charged with Governance for the Financial Report

Management is responsible for the preparation and fair presentation of the financial report in accordance with Australian Accounting Standards, and for such internal control as management determines is necessary to enable the preparation of the financial report that is free from material misstatement, whether due to fraud or error. In preparing the financial report, management is responsible for assessing the Association's ability to continue as a going concern, disclosing, as applicable, matters related to going concern and using the going concern basis of accounting unless management either intends to liquidate the Association or to cease operations, or has no realistic alternative but to do so.

Those charged with governance are responsible for oversieing the Association's financial reporting process.

Auditor's responsibility for the audit of the financial report

Our objectives are to obtain reasonable assurance about whether the financial report as a whole is free from material misstatement, whether due to fraud or error, and to issue an auditor's report that includes our opinion. Reasonable assurance is a high level of assurance but is not a guarantee that an audit conducted in accordance with the Australian Auditing Standards will always detect a material misstatement when it exists. Misstatements can arise from traud or error and are considered material if, individually or in the aggregate, they could reasonably be expected to influence the economic decisions of users taken on the basis of this financial report.

As part of an audit in accordance with the Australian Auditing Standards, we exercise professional judgement and maintain professional scepticism throughout the audit. We also:

- Identify and assess the risks of material misstatement of the financial report, whether due to
 fraud or error, design and perform audit procedures responsive to those risks, and obtain audit
 evidence that is sufficient and appropriate to provide a basis for our opinion. The risk of not
 detecting a material misstatement resulting from fraud is higher then for one resulting from
 error, as fraud may involve collision, forgery, intentional omissions, misrepresentations, or the
 override of internal control.
- Obtain an understanding of internal control relevant to the audit in order to design audit procedures that are appropriate in the dircumstances, but not for the purpose of expressing an opinion on the effectiveness of the Association's internal control.
- Evaluate the appropriateness of accounting policies used and the reasonableness of accounting estimates and related disclosures made by those charged with governance.
- Conclude on the appropriateness of the directors' use of the going concern basis of accounting and, based on the audit evidence obtained, whether a material uncertainty exists related to events or sanditions that may cast significant doubt on the Association's ability to continue as a going concern. If we conclude that a material uncertainty exists, we are required to draw attention in our auditor's report to the related disclosures in the financial report or, if such disclosures are inadequate, to modify our opinion. Our conclusions are based on the audit evidence obtained up to the date of our auditor's report. However, fulture events or conditions may cause the Association to cause to continue as a going concern.
- Evaluate the overall presentation, structure and content of the financial report, including the disclosures, and whether the financial report represents the underlying transactions and events in a manner that achieves fair presentation.

We communicate with those charged with governance regarding, among other matters, the planned scope and timing of the audit and significant audit findings, including any significant deficiencies in internal control that we identify ouring our audit.

Nouna

Nexia Melbourne Audii Pty Ltd Melbourne Elvelrons.

Andrew S. Wehrens Director

Dated this 25th day of September 2020

Nesia Malbourne Aud I Pty LM Registered Aud I Company 2018 Luvel 12, 31 Cusen Street Melbourne VIC 3000 p = 61 2 613 838 A f +61 3 8613 838 A p v Molineaumel bourne com le methodomass and bourne com les

The derivative and the second of the second



Tennis Victoria

AAMI Park Olympic Boulevard Melbourne, Victoria 3001

Locked Bag 6001 Richmond, Victoria 3121

T (03) 8420 8420 F (03) 8420 8499

tvreception@tennis.com.au

tennis.com.au/vic



facebook.com/tennisvic



tennisvic



@tennis_vic